# SCOTT-MACON HEALTHCARE REVIEW: FIRST QUARTER 2011

Healthcare Overview, Mean Revenue Multiples  Healthcare Overview, Mean EBITDA Multiples  Hand Andrew Golden and Market Ma	4
	5
Analysis of Selected Healthcare  Merger and Acquisition Transactions  January 1 — March 31, 2011	6
Analysis of Selected  Publicly-Traded Healthcare Companies	19

## FIRST QUARTER 2011 HEALTHCARE REVIEW

Dear Clients and Friends,

Scott-Macon is pleased to present our quarterly Healthcare Review covering the first quarter of 2011.

Pages four and five represent a visual snapshot of the average multiples for all of the healthcare, medical and pharmaceutical transactions that either closed or were announced during the first quarter, along with the average multiples for the major publicly-traded healthcare, medical and pharmaceutical companies.

Starting on page 6, we present information on the quarter's mergers and acquisitions activity. The two largest deals to close this quarter in the Services segment both involved Private Equity acquirers. First, Clayton, Dubilier & Rice will pay \$1.6 billion (0.6x revenues, 5.1x EBITDA) for Emergency Medical Services, the nation's biggest provider of ambulance services. Second, Warburg Pincus is acquiring Rural/Metro, a provider of emergency and non-emergency ambulance services and private fire protection services in 20 states, for \$678 million (1.2x revenues, 9.6x EBITDA). Following up from last quarter in the Services segment, another large deal of note was the completion of the previously announced Medicity acquisition by Aetna for \$500 million. Pharmacy Benefit Manager Walgreens Health Initiatives has agreed to be acquired by Catalyst for approximately \$525 million in cash. This transaction brings together two of the leading national PBMs. Catalyst has a history of successful integrations and will work closely with WHI to rapidly deliver the many strategic and financial

benefits of this transaction. In the correctional services space, Valitas announced its takeover of America Service Group for an implied enterprise value of \$210 million (0.3x revenues, 9.3x EBITDA). The combined company will have about 11,000 employees and serve more than 400 facilities. Online health information company A.D.A.M. was taken over by Ebix for \$69 million (2.4x revenues, 10.5x EBITDA). Another notable deal (having no public multiples) was ARAMARK's purchase of medical equipment maintenance player Masterplan, expanding its already diverse food and facilities management service offerings.

Turning to Providers starting on page 8, the largest deal announced in this sector was the offer by Kindred Healthcare to acquire Rehabcare Group for \$1.2 billion (1.0x revenues, 7.7x EBITDA). The deal will create the largest post-acute health care services company in the United States, with operations in 46 states and more than \$6 billion in annual revenue. Other deals of note include the acquisition of 34 senior living communities by publicly-traded Health Care REIT for \$910 million, and also the purchase by publicly-traded HCP of 25 senior housing facilities for \$863 million. In the laboratory area, Novartis was able to complete its acquisition of Genoptix for \$311 million (1.6x revenues, 6.6x EBITDA), and Quest announced two acquisitions worth around \$1.1 billion. Among Non-Acute Providers, DaVita announced the takeover of DSI Renal for \$689

million (1.9x revenues). Cancer treatment companies Radiation Therapy and Medical Developers are combining in a \$111 million transaction that values the target at 2.1x revenues. In the acute care arena, Tenet continues rebuffing Community Health Systems, whose current \$7 billion offer values Tenet at 0.8x revenues and 6.6x EBITDA.

In the Products areas beginning on page 13, the largest deal of the quarter was again between two publicly-traded companies, this time in the Non-Clinical Devices sector with the announced acquisition of Beckman Coulter by Danaher Corp. The deal provides for a total enterprise value of \$6.9 billion (1.9x revenues, 8.6x EBITDA). Another notable deal announced this quarter was also among two publicly-traded companies, Valeant Pharmaceuticals' hostile takeover bid for Cephalon for \$5.4 billion in cash. In addition, Terumo announced its \$2.6 billion offer (an eye-popping 5.0x revenues and 14.4x EBITDA) for CaridianBCT from Gambro, which closed in April, marking the largest acquisition by a Japanese medical equipment maker. Pharmaceuticals giant Pfizer closed its King Pharmaceutical deal for \$3.2 billion (2.1x revenues, 9.2x EBITDA). This strategic combination will allow Pfizer to leverage its existing commercial capabilities and expertise to create one of the leading broad portfolios for pain relief and management. In the Distribution space, Walgreen made a push in its online business by announcing its takeover of Drugstore.com for \$402 million (0.9x revenues).

Following the mergers and acquisitions analysis, we present an analysis of publicly-traded Services, Providers, and Products companies by sector. Mean EBITDA multiples for Services companies ended the

quarter at 10.0x (up from 9.7x in Q4 2010); Providers at 8.6x (up from 8.0x in Q4 2010); and Products at 10.3x (level with 10.3x in Q4 2010). Technology services companies ended the quarter at an average EBITDA multiple of 14.6 times, while Outsourcing services companies traded at 10.6 times EBITDA as of March 31. The Insurance segment EBITDA multiple came in at 6.1 times.

Finally, contact information for the Scott-Macon Healthcare Investment Banking Group Professionals appears on the back cover. We welcome your call or email to discuss your thoughts on this article.

Sincerely yours,

Nathan D. Cortright

Nute Cortright

Managing Director

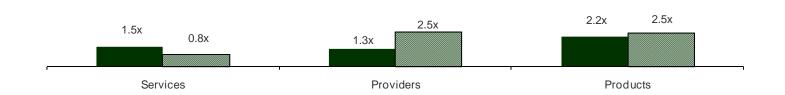
Group Head -

Healthcare Investment Banking

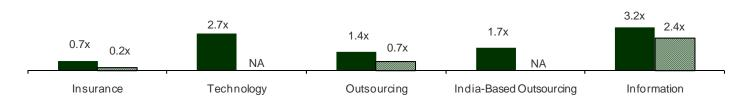
### HEALTHCARE OVERVIEW

#### MEAN REVENUE MULTIPLES

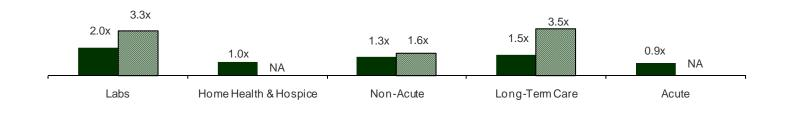
#### **OVERALL: Revenue Multiple**



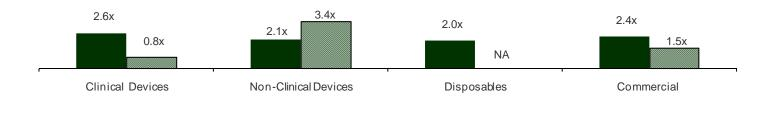
#### **SERVICES: Revenue Multiple**

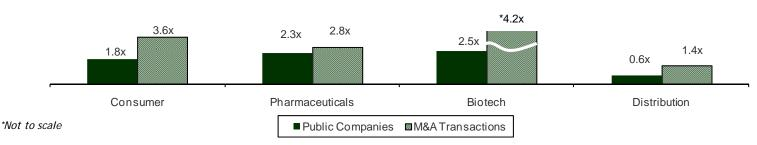


#### **PROVIDERS: Revenue Multiple**



#### **PRODUCTS: Revenue Multiple**



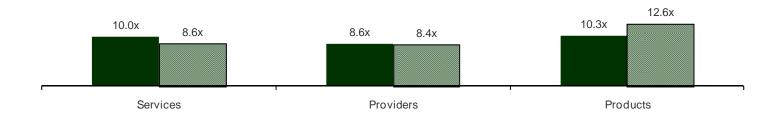


### HEALTHCARE OVERVIEW

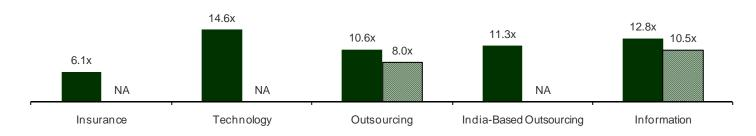
#### 5

#### MEAN EBITDA MULTIPLES

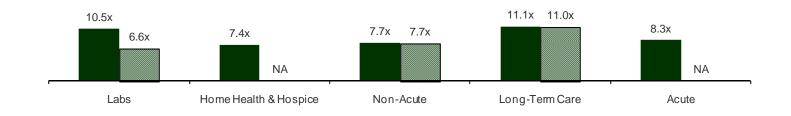
#### **OVERALL: EBITDA Multiple**



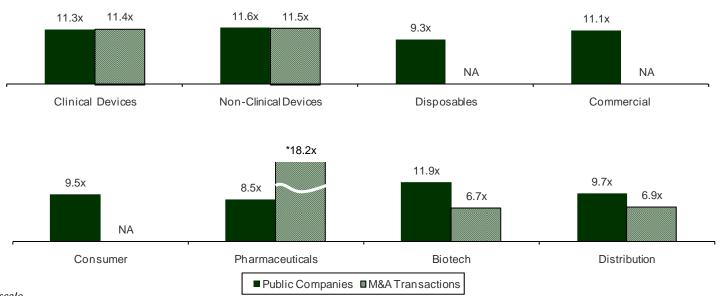
#### **SERVICES: EBITDA Multiple**



#### **PROVIDERS: EBITDA Multiple**



#### **PRODUCTS: EBITDA Multiple**





## ANALYSIS OF SELECTED HEALTHCARE MERGER & ACQUISITION TRANSACTIONS<sup>1</sup> FIRST QUARTER (JANUARY 1 — MARCH 31, 2011)

(\$ millions Except Per Share Data)

Date	Acquirer/ Target	Price	Target Revenue	Target EBITDA <sup>2</sup>	Price/ Revenue	Price/ EBITDA <sup>2</sup>	Target Description
		:	SERVICES -	INSURANCE			
1/4/2011	Munich Health North America, Inc. / Windsor Health Group, Inc.	\$125.0	NA	NA	NA	NA	A managed healthcare company, operates government sponsored health plans.
2/7/2011	Triple-S Salud, Inc. / Socios Mayores en Salud, Inc.	\$83.0	\$380.2	NA	0.2x	NA	
MEAN (INS	URANCE)				0.2x 0.2x	NA NA	
WILDIAN (III	SUNANCE)					INA	
3/15/2011	Accentus Inc. /	NA	ERVICES - T	rechnolog Na	Y NA	NA	Develops healthcare SaaS software solutions.
2/1/2011	MRecord, LLC Advisory Board Co. (NasdagGS:ABCO) /	\$7.5	NA NA	NA NA	NA NA	NA NA	Healthcare software and information technology (IT) services.
	Cielo MedSolutions LLC						
1/3/2011	Aetna Inc. (NYSE:AET) / Medicity Inc.	\$500.0	NA	NA	NA	NA	Provides software products and solutions for the healthcare Market
Annouced	Affiliated Computer Services, Inc. / CredenceHealth Inc.	NA	NA	NA	NA	NA	Web-based clinical intelligence solutions for the healthcare industry.
2/28/2011	Automatic Data Processing, Inc. (NasdaqGS:ADP) / ADP AdvancedMD	NA	NA	NA	NA	NA	Develops software-as-a-service electronic health record and practice management software solutions.
1/28/2011	Brightree, LLC / Pacware Software Development, Inc.	NA	NA	NA	NA	NA	Home medical equipment billing software, hardware, and consulting services.
1/12/2011	Computer Sciences Corporation (NYSE:CSC) / Image Solutions, Inc.	NA	NA	NA	NA	NA	
3/10/2011	Edge EHR Corp. /	NA	NA	NA	NA	NA	Provides eyecare practice management software for
Annouced	Goal Software, Inc. Harris Corp. (NYSE:HRS) /	\$155.0	NA	NA	NA	NA	optometrists. Information technology solutions to healthcare organizations.
2/8/2011	Carefx Corporation Healthagen, LLC /	NA	NA	NA	NA	NA	Operates an online application that allows patients to book
2/8/2011	AppointmentCity.com, LLC Healthcare Of Today, Inc. /	NA	NA	NA	NA	NA	appointments with healthcare providers.  Designs, delivers, and supports integrated mobility solutions
1/6/2011	Tall Umbrella, Inc.  Koninklijke Philips Electronics NV (ENXTAM:PHIA) /	NA	NA	NA	NA	NA	to healthcare facilities and providers.  Software tools and services for the healthcare providers.
Annouced	medSage Technologies, LLC Kronos Incorporated /	NA	\$50.0	NA	NA	NA	Develops labor resource management software solutions for
1/7/2011	API Healthcare Corporation Norwest Equity Partners /	NA NA	NA	NA NA	NA NA	NA NA	healthcare organizations.  Healthcare information systems vendor, provides
1/1/2011	Surgical Information Systems, LLC	NA.	NA.	NA.	NA.	INA.	perioperative software solutions to the community hospitals, medical centers, and healthcare delivery networks.
3/24/2011	PerkinElmer Inc. (NYSE:PKI) / ArtusLabs, Inc.	NA	NA	NA	NA	NA	Business intelligence and document management company, provides Web 2.0 enabled software solutions to life science
1/18/2011	PureWorks, Inc. / Occupational Health Resources, Inc.	NA	NA	NA	NA	NA	organizations.  Develops and supports personal computer applications for occupational medicine, rehabilitation, and urgent care industries.
1/20/2011	Remedy Health Media, LLC /	NA	NA	NA	NA	NA	Develops and manages personal notification and
Annouced	Intelecare Compliance Solutions, Inc. Zoommed Inc. (TSXV:ZMD) / Praxis Sante Inc.	NA	NA	NA	NA	NA	communication management systems.  Develops healthcare software offering prescription filling and complete pharmacists patient file management services.
MEAN (TEC	CHNOLOGY)				NA	NA	
MEDIAN (TI	ECHNOLOGY)				NA	NA	
		SI	ERVICES - O	UTSOURCIN	G		
1/5/2011	Advantedge Healthcare Solutions, Inc. /	NA	NA	NA	NA	NA	Medical billing and practice management services.
1/31/2011	AMSplus Inc. Alliant Purchasing, LLC /	NA	NA	NA	NA	NA	Group purchasing organization.
1/12/2011	Health Affiliated Services, LLC American Health Holding, Inc. / MED-VALU, Inc.	NA	NA	NA	NA	NA	Managed care services to HMO's, PPO's, PHO's, insurance carriers, Medicaid clinic plans, third party administrators, and
3/18/2011	Aramark Healthcare Management Services LLC / Masterplan, Inc. and ReMedPar, Inc.	\$154.1	NA	NA	NA	NA	hospitals.  Combined operations offers medical equipment maintenance services to hospitals and healthcare institutions as well as distributes replacement parts for diagnostic imaging and biomedical engineering equipment.
1/1/2011	BA Research India Limited / Hill Top Research Corporation	NA	NA	NA	NA	NA	Clinical research, microbiology, and contract research organization (CRO) services for the health care, personal care, and oral care industries.
1/26/2011	Becker & Associates Consulting, Inc. /	NA	NA	NA	NA	NA	Consulting services to pharmaceutical, medical device, and
Annouced	FDA Consulting Services, LLC  Catalyst Health Solutions, Inc. (NasdaqGS:CHSI) / Walgreens Health Initiatives, Inc.	\$525.0	NA	NA	NA	NA	bio-tech industries.  Pharmacy and health solutions for members, payors, and healthcare professionals.

Date	Acquirer/ Target	Price	Target Revenue	Target EBITDA <sup>2</sup>	Price/ Revenue	Price/ EBITDA <sup>2</sup>	Target Description
Annouced	CEP America / Sutter Emergency Medical Associates	NA	NA	NA	NA	NA	An association of emergency physicians that staffs, manages and provides department management services to several
Annouced	Clayton, Dubilier & Rice, Inc. /	\$1,606.4	\$2,859.3	\$314.1	0.6x	5.1x	hospitals. Ambulance and facility-based physician services.
1/24/2011	Emergency Medical Services Corporation (NYSE:EMS) Collection Associates, Inc. /	NA	NA	NA	NA	NA	Medical claims recovery services to healthcare providers.
3/30/2011	Medical Recovery Specialists, Inc. Comprehensive NeuroScience, Inc. /	NA	NA	NA	NA	NA	Conducts clinical research trials for pharmaceutical and
2/18/2011	Charles River Clinical Services Northwest, Inc. Craneware plc (AIM:CRW) /	\$19.5	NA	NA	NA	NA	biotechnology companies.  Healthcare revenue cycle management solutions for recovery
	Craneware InSight, Inc.						audit contractor (RAC) auditing, denials management, cash flow management, and revenue loss prevention applications to small community hospitals and large IDNs.
1/12/2011	CRI Worldwide, LLC / Lifetree Clinical Research, L.C.	NA	NA	NA	NA	NA	Therapeutic clinical trials management and phase I-III clinical trials site expertise services for pharmaceutical, device, and biotechnology industries.
2/1/2011	Cypress Benefit Administrators LLC / Western Benefits Inc.	NA	NA	NA	NA	NA	Health benefits administration services for self-insured employers and association plans.
1/3/2011	DPS Engineering & Construction Ltd. / Biometics LLC	NA	NA	NA	NA	NA	Consulting services for biotechnology, pharmaceutical, medical device, biomass conversion, and green chemical industries.
3/1/2011	ExamWorks, Inc. / MES Group, Inc.	\$210.1	NA	NA	NA	NA	Independent medical examination (IME) and peer review services.
1/5/2011	Frank Gates Service Company /	NA	NA	NA	NA	NA	
2/24/2011	Frank Gates Managed Care Services Golden Age Resources, Inc. (OTCPK:GDAR) / National Clinical Technology, Inc. and Westmont Venture Resources, Inc.	NA	NA	NA	NA	NA	Ultrasound and sonographic services for hospitals, clinics, and private corporations and a development stage company, that intends to acquire development stage companies and provide them capital, personnel, and other services.
3/23/2011	Great Point Partners, LLC /	NA	\$24.8	\$4.2	NA	NA	Professional surgical assistant services to patients,
2/28/2011	American Surgical Holdings, Inc. HealthFitness Corporation /	NA	NA	NA	NA	NA	surgeons, and healthcare institutions.  Disease management program for self-insured employers.
3/30/2011	Focused Health Solutions, Inc. Imperial Clinical Research Services, Inc. /	NA	NA	NA	NA	NA	Patient recruitment and retention services for the clinical trials
1/7/2011	D. Anderson & Company Inc. Impulse Monitoring, Inc. /	NA	NA	NA	NA	NA	industry.  Neurological intraoperative monitoring services during
3/28/2011	Great Lakes Intraoperative Monitoring, LP International Shared Services, Inc. /	NA	NA	NA	NA	NA	orthopedic, neurological, and cardiothoracic procedures. Biomedical equipment services.
1/4/2011	MIS Inc. Managed Healthcare Associates, Inc. /	NA	NA	NA	NA	NA	Purchasing services for healthcare and hospitality
3/24/2011	Navigator Group Purchasing, Inc.  Medical Marijuana, Inc. /  Medical Marijuana, Inc., Prior to Reverse Merger with Hemp	NA	NA	NA	NA	NA	companies. Solutions to medical marijuana industry operators to manage their businesses.
Annouced	Deposit Distribution Corp. (OTCPK:MJNA)  Mediware Information Systems Inc. (NasdaqCM:MEDW) / CareCentric, Inc.	NA	NA	NA	NA	NA	Technology, business operation, and IT outsourcing solutions to healthcare providers.
3/7/2011	Med-Metrix, LLC /	NA	NA	NA	NA	NA	Revenue recovery, Web-based decision support, and
Annouced	Health Ware Concepts, Inc. MedSynergies, Inc. /	NA	NA	NA	NA	NA	healthcare consulting services to hospitals.  Practice support services for physician group clients.
2/11/2011	PhyServe Physician Services, Inc.  Monitor Clipper Partners, Inc. /	NA	NA	NA	NA	NA	Consumer pharmacy benefit management company,
3/21/2011	ScriptSave MWI Veterinary Supply, Inc. (NasdaqGS:MWIV) /	\$7.0	\$35.0	NA	0.2x	NA	administers prescription drug benefit solutions.  Testing services to medical device, pharmaceutical, and
1/12/2011	Nelson Laboratories, Inc. Nawis Healthcare, LLC /	NA	NA	NA	NA	NA	nutraceutical industries.  Executive coaching and leadership development services for
Annouced	Morgan Executive Development Institute, LLC NCI Information Systems, Inc. /	\$62.0	NA	NA	NA	NA	healthcare executives.  Investigative services to detect and prevent fraud and abuse
2/14/2011	AdvanceMed Corporation  Numira Biosciences, Inc. /	NA	NA	NA	NA	NA	in the Medicare systems.  Contract research services in therapeutic areas.
	Ricerca Biosciences, LLC, Efficacy Pharmacology Operating Unit in Bothell						
2/16/2011	One Call Medical, Inc. / Express Dental Care, LLC	NA	NA	NA	NA	NA	Dental and specialty physician management network.
3/10/2011	OptumHealth Bank, Inc. / INSPIRIS, Inc.	NA	NA	NA	NA	NA	Clinical programs and services based on healthcare needs to seniors.
3/14/2011	Ovation Benefits Group LLC / Benefits Planning Concepts Inc.	NA	NA	NA	NA	NA	Workplace wellness programs.
2/24/2011	Panacea Healthcare Solutions, Inc / Medical Learning, Inc.	NA	NA	NA	NA	NA	Medical coding, compliance, and reimbursement solutions for revenue management and regulatory compliance to healthcare organizations.
2/11/2011	Parthenon Capital Partners / Austin Provider Solutions, Inc.	NA	NA	NA	NA	NA	Reporting, data collection, and analysis solutions to manage HEDIS processes and requirements.
Annouced	PFM Capital, Inc.; SaskWorks Venture Fund Inc. / Hospitality Network Canada Inc.	\$36.6	NA	NA	NA	NA	Managed communication services to the healthcare industry.
Annouced	Plum Healthcare Group, LLC / Horizon West Healthcare, Inc.	NA	NA	NA	NA	NA	Administrative support and consulting services to 34 skilled nursing and assisted living and retirement communities.
	Bodd October Bulleton Help Bodge I	NA	NA	NA	NA	NA	Medical equipment repair and services.
3/24/2011	Prairie Capital, L.P.; Jackson Hole Partners / Northfield Medical Incorporated						

Date	Acquirer/ Target	Price	Target Revenue	Target EBITDA <sup>2</sup>	Price/ Revenue	Price/ EBITDA <sup>2</sup>	Target Description
1/3/2011	RadNet, Inc. (NasdaqGM:RDNT) / Imaging On Call, LLC	\$8.0	NA	NA	NA	NA	Provides teleradiology services including report reading services, customized teleradiology consulting services, and
1/4/2011	Riverside Company / DISA, Inc.	NA	NA	NA	NA	NA	teleradiology credentialing services.  Employee background screening products and services that include administering drug, alcohol testing, DISA contractor
2/1/2011	SCIOinspire Corp. / National Audit Services Inc.	NA	NA	NA	NA	NA	consortium, and training.  Claims payment validation and audit services to the healthcare industry.
3/31/2011	SoftCare Electronic Commerce (U.S.A) Inc. / i-Plexus Solutions, Inc.	\$1.4	NA	NA	NA	NA	Medical claim clearing and billing services to the healthcare industry.
3/29/2011	Total Safety U.S., Inc. /	NA	NA	NA	NA	NA	Emergency medical responder services.
Annouced	On.Site Advanced Medical Services, Inc. Transcend Services, Inc. (NasdaqGS:TRCR) /	\$12.1	\$12.0	NA	1.0x	NA	Dictation and medical transcription services.
Annouced	DTS America, Inc. Valitas Health Services, Inc. /	\$210.1	\$630.3	\$22.5	0.3x	9.3x	Managed healthcare services to correctional facilities.
2/3/2011	America Service Group Inc. (NasdaqGS:ASGR) VHA Inc. /	NA	NA	NA	NA	NA	Health care group purchasing organization.
Annouced	Provista, LLC Warburg Pincus LLC / Purel Matter Core (Mondag CM-DLIDL)	\$678.8	\$548.4	\$70.9	1.2x	9.6x	Medical ambulance response services.
MEAN (OUT	Rural/Metro Corp. (NasdaqCM:RURL)  TSOURCING)				0.7x	8.0x	
•	UTSOURCING)				0.6x	9.3x	
		s	ERVICES - IN	NFORMATIO	N		
1/9/2011	Alliance Health Network, Inc. /	NA	NA	NA	NA	NA	Online information for people living with diabetes.
3/21/2011	DiabetesMine.com Cello Group Pic (AIM:CLL) /	\$14.6	NA	NA	NA	NA	Medical education programs to pharmaceutical, device, and
2/16/2011	MedErgy HealthGroup, Inc. Dohmen Investment Group, LLC /	NA	NA	NA	NA	NA	biotechnology clients.  Develops and delivers healthcare analytics solutions.
2/22/2011	PlanIT, Incorporated Don Miller & Associates, Inc. /	NA	NA	NA	NA	NA	Consulting and training solutions for hospitals and healthcare
1/7/2011	Chris Thrash and Associates Harvington Media, Inc. Dorland Health /	NA	NA	NA	NA	NA	organizations.  Provides information on management of the surgical suite to
2/14/2011	OR Manager Inc. DrFirst Corporation /	NA	NA	NA	NA	NA	directors in hospitals and ambulatory surgery centers.  Medication adherence techniques and solutions to the
2/8/2011	AdherenceRx, LLC Ebix Inc. (NasdaqGS:EBIX) / A.D.A.M. Inc.	\$65.8	\$27.9	\$6.3	2.4x	10.5x	healthcare industry.  Online information and technology solutions for employers, benefits brokers, healthcare organizations, and online media
2/4/2011	Generation Zero Group, Inc. (OTCPK:GNZR) / MedicalWork, LLC	\$8.6	NA	NA	NA	NA	companies. Internet based employment tools for medical facilities, recruiting/staffing companies, and job seekers in healthcare
Annouced	IMS Health Inc. / SDI Health LLC	NA	NA	NA	NA	NA	and related industries.  Healthcare market insight and analytics company, provides de-identified patient-level data solutions to the healthcare
1/18/2011	INC Research, Inc. /	NA	NA	NA	NA	NA	industry to solve various business challenges.  Operates as a healthcare consulting and research company.
3/15/2011	AVOS Life Sciences LLC Informed Medical Communications, Inc. / MedCases Canada, Inc.	NA	NA	NA	NA	NA	Develops education and training programs for pharmaceutical, biopharmaceuticals, and medical device
2/28/2011	MDX Medical Inc. /	NA	NA	NA	NA	NA	industries. Publishes healthcare quality ratings and reports.
2/2/2011	UCompareHealthCare, LLC SFW Capital Partners, LLC /	NA	NA	NA	NA	NA	Business intelligence for healthcare facilities.
1/6/2011	MD Buyline, Inc. Webster Capital / Conisus, LLC	NA	NA	NA	NA	NA	Oncology medical education services.
•	ORMATION) IFORMATION)				2.4x 2.4x	10.5x 10.5x	
MEAN (SER					0.8x 0.6x	8.6x 9.5x	
			DDO///DEF	S LARS			
1/17/2011	American Pathology Partners, Inc. /	NA	PROVIDER NA	NA NA	NA	NΔ	Pathology laboratory that examines tissues and cells for
Annouced	Palm Beach Pathology, Anatomic pathology laboratory  Blood Centers Of The Pacific /	NA NA	NA NA	NA NA	NA NA	NA NA	Cancer.  Blood center that provides blood products to hospitals,
2/24/2011	Blood Bank Of The Redwoods Cord Blood America Inc. (OTCBB:CBAI) / Reproductive Genetics Institute, Inc., Umbilical Cord Blood	\$0.1	NA	NA	NA	NA	multiple clinics, and home-care agencies.  Umbilical cord blood stem cell preservation services. The asset also comprises laboratory equipment.
2/11/2011	Samples and Related Laboratory Equipment  Crosstex International, Inc. /	\$8.5	\$4.0	NA	2.1x	NA	Infection control products and laboratory services for
3/4/2011	ConFirm Monitoring Systems, Inc.  Novartis Finance Corporation /	\$310.9	\$196.9	\$47.0	1.6x	6.6x	healthcare professionals.
2/7/2011	Genoptix, Inc.  Physicians Automated Laboratory, Inc. /	NA	\$20.0	NA	NA	NA	diagnostic services.  Clinical and anatomic pathology laboratory services.
Annouced	Central Coast Pathology Consultants, Inc. / Quest Diagnostics Inc. (NYSE:DGX) /	\$740.0	\$110.0	NA NA	6.7x	NA NA	Specializes in the development and marketing of tests for the
- MINOUCEU	Athena Diagnostics, Inc.	ψι +υ.υ	ψ110.0	INA	0.7 X	INA	diagnosis of neurological diseases through its reference laboratory.

Date	Acquirer/ Target	Price	Target Revenue	Target EBITDA <sup>2</sup>	Price/ Revenue	Price/ EBITDA <sup>2</sup>	Target Description
Annouced	Quest Diagnostics Inc. (NYSE:DGX) / Celera Corporation (NasdaqGS:CRA)	\$330.4	\$128.2	NM	2.6x	NA	Clinical laboratory tests and disease management services designed to help physicians improve cardiovascular disease treatment regimens for their patients.
MEAN (LAB	•				3.3x 2.4x	6.6x 6.6x	
		PROVIDE	RS - HOME I	IEALTH & H	IOSPICE		
Annouced	Almost Family Inc. (NasdaqGS:AFAM) /	NA	NA	NA	NA	NA	Home healthcare services.
1/26/2011	Caregivers Health Network, Inc. Amerita, Inc. /	NA	NA	NA	NA	NA	Infusion services to the pediatric market.
3/7/2011	Advantage Infusion Services, Inc.  Apria Healthcare, Inc. /	NA	\$150.0	NA	NA	NA	Home respiratory services and durable medical equipment to
	U.S. Homecare Business			NA.			clients in their homes.
1/26/2011	Capsalus Corp. (OTCBB:WELL) / Guava Senior Home & Healthcare Services Inc.	\$1.0	NA		NA	NA	Home healthcare services for adults, children, and seniors.
1/10/2011	CarePoint Partners LLC / I.V. Associates, Inc.	NA	NA	NA	NA	NA	Home health and infusion pharmacy services.
Annouced	Carolinas Health Care System / Hospice of Union County, Inc.	NA	NA	NA	NA	NA	Operates hospice houses.
1/7/2011	Celtic Healthcare, Inc. /	\$9.0	NA	NA	NA	NA	Hospice care services.
Annouced	Hospice Community Care, Inc. David Jones /	NA	NA	NA	NA	NA	Homecare, childcare, and medical staffing services for
1/3/2011	BrightStar Care Hospice of Wake County, Inc. /	NA	NA	NA	NA	NA	individuals, families, and healthcare facilities.  Hospice care and bereavement services.
1/2/2011	Hospice of Harnett County, Inc.  LHC Group, Inc. (NasdagGS:LHCG) /	NA	\$1.5	NA	NA	NA	Home healthcare services primarily to Medicae beneficiaries
	Feliciana Hospica and Pallative Care						in rural markets.
1/2/2011	LHC Group, Inc. (NasdaqGS:LHCG) / Hospice Complete, Inc., Certain Assets	NA	\$4.8	NA	NA	NA	Certain assests comprises certain home health and hospice related assets and agencies.
1/21/2011	Preferred Homecare, Inc. / LifeCare Solutions, Inc.	NA	NA	NA	NA	NA	Home healthcare products and services for patients.
Annouced	Regency Healthcare Holdings, Inc. / Regency Hospice	NA	NA	NA	NA	NA	Hospice care services.
2/7/2011	WellDoc, Inc. / Oncology Care Home Health, LLC	NA	NA	NA	NA	NA	Oncology home health and consulting company.
MEAN (HON	ME HEALTH & HOSPICE)				NA	NA	
•	OME HEALTH & HOSPICE)				NA	NA	
•	•	Pi	ROVIDERS -	NON-ACUTE		NA	
•	Alto Private Investments Ltd. / West Clinic PC, Three Medical Centers in Memphis,	<b>P</b> F \$9.8	ROVIDERS - NA	NON-ACUTE NA		<b>NA</b> NA	Three Medical Centers that operate as medical centers for oncology.
MEDIAN (H	Alto Private Investments Ltd. / West Clinic PC, Three Medical Centers in Memphis, Tennessee Atlas Therapeutics Corporation (OTCBB:ATTH) /				Ē		•
MEDIAN (He	Alto Private Investments Ltd. / West Clinic PC, Three Medical Centers in Memphis, Tennessee	\$9.8	NA	NA	≣ NA	NA NA	oncology.
MEDIAN (He Annouced 2/25/2011 1/14/2011	Alto Private Investments Ltd. / West Clinic PC, Three Medical Centers in Memphis, Tennessee Atlas Therapeutics Corporation (OTCBB:ATTH) / Peak Wellness, Inc. Broadstone Net Lease, Inc. / Tower Radiology, Four Radiology Centers	\$9.8 \$4.7 \$14.5	NA NA NA	NA NA	NA NA NA	NA NA	oncology.  Healing based clinic.  Four Radiology Centers comprises centers that provide radiology services.
MEDIAN (He Annouced 2/25/2011 1/14/2011 2/1/2011	Alto Private Investments Ltd. / West Clinic PC, Three Medical Centers in Memphis, Tennessee Atlas Therapeutics Corporation (OTCBB:ATTH) / Peak Wellness, Inc. Broadstone Net Lease, Inc. / Tower Radiology, Four Radiology Centers Cardiovascular Consultants, Ltd. / Heart Clinic, P.C.	\$9.8 \$4.7 \$14.5 NA	NA NA NA	NA NA NA	NA NA NA	NA NA NA	oncology.  Healing based clinic.  Four Radiology Centers comprises centers that provide radiology services.  Medical practice company which offers cardiovascular care services.
MEDIAN (He 2/25/2011 1/14/2011 1/11/2011 1/11/2011	Alto Private Investments Ltd. / West Clinic PC, Three Medical Centers in Memphis, Tennessee Atlas Therapeutics Corporation (OTCBB:ATTH) / Peak Wellness, Inc. Broadstone Net Lease, Inc. / Tower Radiology, Four Radiology Centers Cardiovascular Consultants, Ltd. / Heart Clinic, P.C. CareCentrix, Inc. / Sleep Management Solutions LLC	\$9.8 \$4.7 \$14.5 NA	NA NA NA NA	NA NA NA NA	NA NA NA NA	NA NA NA NA	oncology.  Healing based clinic.  Four Radiology Centers comprises centers that provide radiology services.  Medical practice company which offers cardiovascular care services.  Sleep diagnostics and therapeutic solutions.
Annouced  2/25/2011  1/14/2011  2/1/2011  1/11/2011	Alto Private Investments Ltd. / West Clinic PC, Three Medical Centers in Memphis, Tennessee Atlas Therapeutics Corporation (OTCBB:ATTH) / Peak Wellness, Inc. Broadstone Net Lease, Inc. / Tower Radiology, Four Radiology Centers Cardiovascular Consultants, Ltd. / Heart Clinic, P.C. CareCentrix, Inc. /	\$9.8 \$4.7 \$14.5 NA	NA NA NA	NA NA NA	NA NA NA	NA NA NA	oncology.  Healing based clinic.  Four Radiology Centers comprises centers that provide radiology services.  Medical practice company which offers cardiovascular care services.  Sleep diagnostics and therapeutic solutions.  Specializes in intellectual disabilities and pervasive developmental disorders and provides specialized
Annouced 2/25/2011	Alto Private Investments Ltd. / West Clinic PC, Three Medical Centers in Memphis, Tennessee Atlas Therapeutics Corporation (OTCBB:ATTH) / Peak Wellness, Inc. Broadstone Net Lease, Inc. / Tower Radiology, Four Radiology Centers Cardiovascular Consultants, Ltd. / Heart Clinic, P.C. CareCentrix, Inc. / Sleep Management Solutions LLC Centre De Readaptation Gabrielle Major / Centre De Readaptation Gabrielle Major /	\$9.8 \$4.7 \$14.5 NA	NA NA NA NA	NA NA NA NA	NA NA NA NA	NA NA NA NA	oncology.  Healing based clinic.  Four Radiology Centers comprises centers that provide radiology services.  Medical practice company which offers cardiovascular care services.  Sleep diagnostics and therapeutic solutions.  Specializes in intellectual disabilities and pervasive developmental disorders and provides specialized adaptation, rehabilitation, and social integration services.  Rehabilitation centers and offers intellectual disabilities (ID)
MEDIAN (He Annouced 2/25/2011 1/14/2011 2/1/2011 Annouced	Alto Private Investments Ltd. / West Clinic PC, Three Medical Centers in Memphis, Tennessee Atlas Therapeutics Corporation (OTCBB:ATTH) / Peak Wellness, Inc. Broadstone Net Lease, Inc. / Tower Radiology, Four Radiology Centers Cardiovascular Consultants, Ltd. / Heart Clinic, P.C. CareCentrix, Inc. / Sleep Management Solutions LLC Centre De Readaptation Gabrielle Major / Centre De Readaptation Lisette Dupras  Centre De Readaptation Gabrielle Major / Fondation Des Services De Réadaptation L'intégrale Concentra, Inc. /	\$9.8 \$4.7 \$14.5 NA NA	NA NA NA NA NA	NA NA NA NA NA	NA NA NA NA	NA NA NA NA	oncology.  Healing based clinic.  Four Radiology Centers comprises centers that provide radiology services.  Medical practice company which offers cardiovascular care services.  Sleep diagnostics and therapeutic solutions.  Specializes in intellectual disabilities and pervasive developmental disorders and provides specialized adaptation, rehabilitation, and social integration services.
MEDIAN (He  Annouced  2/25/2011  1/14/2011  2/1/2011  1/11/2011  Annouced  Annouced	Alto Private Investments Ltd. / West Clinic PC, Three Medical Centers in Memphis, Tennessee Atlas Therapeutics Corporation (OTCBB:ATTH) / Peak Wellness, Inc. Broadstone Net Lease, Inc. / Tower Radiology, Four Radiology Centers Cardiovascular Consultants, Ltd. / Heart Clinic, P.C. CareCentrix, Inc. / Sleep Management Solutions LLC Centre De Readaptation Gabrielle Major / Centre De Readaptation Gabrielle Major / Fondation Des Services De Réadaptation L'intégrale	\$9.8 \$4.7 \$14.5 NA NA	NA NA NA NA NA NA	NA NA NA NA NA NA	NA NA NA NA NA NA NA NA	NA NA NA NA NA NA	oncology.  Healing based clinic.  Four Radiology Centers comprises centers that provide radiology services.  Medical practice company which offers cardiovascular care services.  Sleep diagnostics and therapeutic solutions.  Specializes in intellectual disabilities and pervasive developmental disorders and provides specialized adaptation, rehabilitation, and social integration services.  Rehabilitation centers and offers intellectual disabilities (ID) and pervasive developmental disorders treatment.  Offers occupational medicine services.
MEDIAN (He  Annouced  2/25/2011  1/14/2011  2/1/2011  1/11/2011  Annouced  Annouced  3/17/2011  2/17/2011	Alto Private Investments Ltd. / West Clinic PC, Three Medical Centers in Memphis, Tennessee Atlas Therapeutics Corporation (OTCBB:ATTH) / Peak Wellness, Inc. Broadstone Net Lease, Inc. / Tower Radiology, Four Radiology Centers Cardiovascular Consultants, Ltd. / Heart Clinic, P.C. CareCentrix, Inc. / Sleep Management Solutions LLC Centre De Readaptation Gabrielle Major / Centre De Readaptation Lisette Dupras  Centre De Readaptation Gabrielle Major / Fondation Des Services De Réadaptation L'intégrale Concentra, Inc. / Cascade Occupational Medicine Physicians Inc. Concentra, Inc. / Immediate Medical Care Center, P.A.	\$9.8 \$4.7 \$14.5 NA NA NA	NA NA NA NA NA NA NA NA NA	NA	NA	NA NA NA NA NA NA NA NA NA	oncology.  Healing based clinic.  Four Radiology Centers comprises centers that provide radiology services.  Medical practice company which offers cardiovascular care services.  Sleep diagnostics and therapeutic solutions.  Specializes in intellectual disabilities and pervasive developmental disorders and provides specialized adaptation, rehabilitation, and social integration services.  Rehabilitation centers and offers intellectual disabilities (ID) and pervasive developmental disorders treatment.  Offers occupational medicine services for individuals and families.
MEDIAN (He  Annouced  2/25/2011  1/14/2011  2/1/2011  1/11/2011  Annouced  3/17/2011  2/17/2011  Annouced	Alto Private Investments Ltd. / West Clinic PC, Three Medical Centers in Memphis, Tennessee Atlas Therapeutics Corporation (OTCBB:ATTH) / Peak Wellness, Inc. Broadstone Net Lease, Inc. / Tower Radiology, Four Radiology Centers Cardiovascular Consultants, Ltd. / Heart Clinic, P.C. CareCentrix, Inc. / Sleep Management Solutions LLC Centre De Readaptation Gabrielle Major / Centre De Readaptation Gabrielle Major / Fondation Des Services De Réadaptation L'intégrale Concentra, Inc. / Cascade Occupational Medicine Physicians Inc. Concentra, Inc. / Immediate Medical Care Center, P.A. DaVita, Inc. (NYSE:DVA) / DSI Renal, Inc.	\$9.8 \$4.7 \$14.5 NA NA NA NA NA	NA	NA	NA	NA	oncology.  Healing based clinic.  Four Radiology Centers comprises centers that provide radiology services.  Medical practice company which offers cardiovascular care services.  Sleep diagnostics and therapeutic solutions.  Specializes in intellectual disabilities and pervasive developmental disorders and provides specialized adaptation, rehabilitation, and social integration services.  Rehabilitation centers and offers intellectual disabilities (ID) and pervasive developmental disorders treatment.  Offers occupational medicine services.  Urgent care and family medicine services for individuals and families.  Kidney dialysis treatment clinics, hospitals, and acute care centers.
MEDIAN (He  Annouced  2/25/2011  1/14/2011  2/1/2011  1/11/2011  Annouced  Annouced  3/17/2011  2/17/2011  Annouced  1/11/2011	Alto Private Investments Ltd. / West Clinic PC, Three Medical Centers in Memphis, Tennessee Atlas Therapeutics Corporation (OTCBB:ATTH) / Peak Wellness, Inc. Broadstone Net Lease, Inc. / Tower Radiology, Four Radiology Centers Cardiovascular Consultants, Ltd. / Heart Clinic, P.C. CareCentrix, Inc. / Sleep Management Solutions LLC Centre De Readaptation Gabrielle Major / Centre De Readaptation Lisette Dupras  Centre De Readaptation Gabrielle Major / Fondation Des Services De Réadaptation L'intégrale Concentra, Inc. / Cascade Occupational Medicine Physicians Inc. Concentra, Inc. / Immediate Medical Care Center, P.A. DaVita, Inc. (NYSE:DVA) /	\$9.8 \$4.7 \$14.5 NA NA NA NA NA	NA	NA NA NA NA NA NA NA NA NA	NA	NA NA NA NA NA NA NA NA NA	oncology.  Healing based clinic.  Four Radiology Centers comprises centers that provide radiology services.  Medical practice company which offers cardiovascular care services.  Sleep diagnostics and therapeutic solutions.  Specializes in intellectual disabilities and pervasive developmental disorders and provides specialized adaptation, rehabilitation, and social integration services.  Rehabilitation centers and offers intellectual disabilities (ID) and pervasive developmental disorders treatment.  Offers occupational medicine services.  Urgent care and family medicine services for individuals and families.  Kidney dialysis treatment clinics, hospitals, and acute care centers.  Combined operations provides anesthesia services.
MEDIAN (He  Annouced  2/25/2011  1/14/2011  2/1/2011  1/11/2011  Annouced  3/17/2011  2/17/2011  Annouced	Alto Private Investments Ltd. / West Clinic PC, Three Medical Centers in Memphis, Tennessee Atlas Therapeutics Corporation (OTCBB:ATTH) / Peak Wellness, Inc. Broadstone Net Lease, Inc. / Tower Radiology, Four Radiology Centers Cardiovascular Consultants, Ltd. / Heart Clinic, P.C. CareCentrix, Inc. / Sleep Management Solutions LLC Centre De Readaptation Gabrielle Major / Centre De Readaptation Gabrielle Major / Fondation Des Services De Réadaptation L'intégrale Concentra, Inc. / Cascade Occupational Medicine Physicians Inc. Concentra, Inc. / Immediate Medical Care Center, P.A. DaVita, Inc. (NYSE:DVA) / DSI Renal, Inc. EmCare, Inc. / North Pinellas Anesthesia Associates, PA and Northwood Anesthesia Associates, LLC Family Lifeline /	\$9.8 \$4.7 \$14.5 NA NA NA NA NA	NA	NA	NA	NA	Primary and secondary prevention services to pregnant
MEDIAN (He  Annouced  2/25/2011  1/14/2011  2/1/2011  1/11/2011  Annouced  Annouced  3/17/2011  2/17/2011  Annouced  1/11/2011	Alto Private Investments Ltd. / West Clinic PC, Three Medical Centers in Memphis, Tennessee Atlas Therapeutics Corporation (OTCBB:ATTH) / Peak Wellness, Inc. Broadstone Net Lease, Inc. / Tower Radiology, Four Radiology Centers Cardiovascular Consultants, Ltd. / Heart Clinic, P.C. CareCentrix, Inc. / Sleep Management Solutions LLC Centre De Readaptation Gabrielle Major / Centre De Réadaptation Lisette Dupras  Centre De Readaptation Gabrielle Major / Fondation Des Services De Réadaptation L'intégrale Concentra, Inc. / Immediate Medical Care Center, P.A. DaVita, Inc. (NYSE:DVA) / DSI Renal, Inc. EmCare, Inc. / North Pinellas Anesthesia Associates, PA and Northwood Anesthesia Associates, LLC Family Lifeline / Children's Health Involving Parents Haight Ashbury Free Clinics Inc. /	\$9.8 \$4.7 \$14.5 NA NA NA NA NA	NA	NA NA NA NA NA NA NA NA NA	NA	NA NA NA NA NA NA NA NA NA	Primary and secondary prevention services to pregnant women and families.  Primary and secondary prevention services to pregnant women and families with children up to the age of 6 years.  Behavioral health and substance abuse services and tools for services.
MEDIAN (He  Annouced  2/25/2011  1/14/2011  2/1/2011  1/11/2011  Annouced  3/17/2011  2/17/2011  Annouced  1/11/2011  2/17/2011  2/17/2011	Alto Private Investments Ltd. / West Clinic PC, Three Medical Centers in Memphis, Tennessee Atlas Therapeutics Corporation (OTCBB:ATTH) / Peak Wellness, Inc. Broadstone Net Lease, Inc. / Tower Radiology, Four Radiology Centers Cardiovascular Consultants, Ltd. / Heart Clinic, P.C. CareCentrix, Inc. / Sleep Management Solutions LLC Centre De Readaptation Gabrielle Major / Centre De Readaptation Gabrielle Major / Fondation Des Services De Réadaptation L'intégrale Concentra, Inc. / Cascade Occupational Medicine Physicians Inc. Concentra, Inc. / Immediate Medical Care Center, P.A. DaVita, Inc. (NYSE:DVA) / DSI Renal, Inc. EmCare, Inc. / North Pinellas Anesthesia Associates, PA and Northwood Anesthesia Associates, LLC Family Lifeline / Children's Health Involving Parents Haight Ashbury Free Clinics Inc. / Walden House, Inc.	\$9.8 \$4.7 \$14.5 NA	NA N	NA	NA N	NA	Primary and secondary prevention services to pregnant women and families.  Primary and secondary prevention services to pregnant women and families with children up to the age of 6 years.  Behavioral health and substance abuse services and families.  Primary and secondary prevention services to pregnant women and families with children up to the age of 6 years.  Behavioral health and substance abuse services to pregnant women and families with children up to the age of 6 years.  Behavioral health and substance abuse services and tools folioning to youth, adults, and families.
MEDIAN (He  Annouced  2/25/2011  1/14/2011  2/1/2011  1/11/2011  Annouced  3/17/2011  Annouced  1/11/2011  Annouced  1/11/2011  Annouced	Alto Private Investments Ltd. / West Clinic PC, Three Medical Centers in Memphis, Tennessee Atlas Therapeutics Corporation (OTCBB:ATTH) / Peak Wellness, Inc. Broadstone Net Lease, Inc. / Tower Radiology, Four Radiology Centers Cardiovascular Consultants, Ltd. / Heart Clinic, P.C. CareCentrix, Inc. / Sleep Management Solutions LLC Centre De Readaptation Gabrielle Major / Centre De Réadaptation Lisette Dupras  Centre De Readaptation Gabrielle Major / Fondation Des Services De Réadaptation L'intégrale Concentra, Inc. / Cascade Occupational Medicine Physicians Inc. Concentra, Inc. / Immediate Medical Care Center, P.A. DaVita, Inc. (NYSE:DVA) / DSI Renal, Inc. EmCare, Inc. / North Pinellas Anesthesia Associates, PA and Northwood Anesthesia Associates, LLC Family Lifeline / Children's Health Involving Parents Haight Ashbury Free Clinics Inc. / Walden House, Inc.	\$9.8 \$4.7 \$14.5 NA	NA N	NA	NA N	NA N	Primary and secondary prevention services to pregnant women and families.  Primary and secondary prevention services to pregnant women and families with children up to the age of 6 years.  Behavioral health and substance abuse services and families.  Brown Reading to youth, adults, and substance abuse services.
MEDIAN (Head MEDIA	Alto Private Investments Ltd. / West Clinic PC, Three Medical Centers in Memphis, Tennessee Atlas Therapeutics Corporation (OTCBB:ATTH) / Peak Wellness, Inc. Broadstone Net Lease, Inc. / Tower Radiology, Four Radiology Centers Cardiovascular Consultants, Ltd. / Heart Clinic, P.C. CareCentrix, Inc. / Sleep Management Solutions LLC Centre De Readaptation Gabrielle Major / Centre De Réadaptation Lisette Dupras  Centre De Readaptation Gabrielle Major / Fondation Des Services De Réadaptation L'intégrale Concentra, Inc. / Cascade Occupational Medicine Physicians Inc. Concentra, Inc. / Immediate Medical Care Center, P.A. DaVita, Inc. (NYSE:DVA) / DSI Renal, Inc. EmCare, Inc. / North Pinellas Anesthesia Associates, PA and Northwood Anesthesia Associates, LLC Family Lifeline / Children's Health Involving Parents Haight Ashbury Free Clinics Inc. / Walden House, Inc. / Nevada Adult Day Healthcare Centers, Inc. Hill Physicians Medical Group Inc. / Physicians Integrated Medical Group, Inc.	\$9.8 \$4.7 \$14.5 NA	NA N	NA N	NA N	NA N	Primary and secondary prevention services for pregnant women and families with children up to the age of 6 years.  Behavioral health and substance abuse services and tools folions offers and therapeutic solutions.
MEDIAN (He  Annouced  2/25/2011  1/14/2011  2/1/2011  1/11/2011  Annouced  3/17/2011  2/17/2011  Annouced  1/11/2011  Annouced  3/24/2011  3/23/2011  3/3/2011	Alto Private Investments Ltd. / West Clinic PC, Three Medical Centers in Memphis, Tennessee Atlas Therapeutics Corporation (OTCBB:ATTH) / Peak Wellness, Inc. Broadstone Net Lease, Inc. / Tower Radiology, Four Radiology Centers Cardiovascular Consultants, Ltd. / Heart Clinic, P.C. CareCentrix, Inc. / Sleep Management Solutions LLC Centre De Readaptation Gabrielle Major / Centre De Readaptation Gabrielle Major / Fondation Des Services De Réadaptation L'intégrale Concentra, Inc. / Cascade Occupational Medicine Physicians Inc. Concentra, Inc. / Immediate Medical Care Center, P.A. DaVita, Inc. (NYSE:DVA) / DSI Renal, Inc. EmCare, Inc. / North Pinellas Anesthesia Associates, PA and Northwood Anesthesia Associates, LLC Family Lifeline / Children's Health Involving Parents Haight Ashbury Free Clinics Inc. / Walden House, Inc. Hill Physicians Medical Group Inc. / Physicians Integrated Medical Group, Inc. IMD Companies, Inc. (OTCPK:ICBU) / Positive Solution Centers, LLC	\$9.8 \$4.7 \$14.5 NA	NA N	NA N	NA N	NA N	Healing based clinic.  Four Radiology Centers comprises centers that provide radiology services.  Medical practice company which offers cardiovascular care services.  Sleep diagnostics and therapeutic solutions.  Specializes in intellectual disabilities and pervasive developmental disorders and provides specialized adaptation, rehabilitation, and social integration services.  Rehabilitation centers and offers intellectual disabilities (ID) and pervasive developmental disorders treatment.  Offers occupational medicine services.  Urgent care and family medicine services for individuals and families.  Kidney dialysis treatment clinics, hospitals, and acute care centers.  Combined operations provides anesthesia services.  Primary and secondary prevention services to pregnant women and families with children up to the age of 6 years.  Behavioral health and substance abuse services and tools for living to youth, adults, and families.  Offers adult day care healthcare services primarily in Nevada.  A multi-specialty, independent practice association.
MEDIAN (He  Annouced  2/25/2011  1/14/2011  2/1/2011  1/11/2011  Annouced  3/17/2011  2/17/2011  Annouced  1/11/2011  Annouced  3/21/2011  Annouced  3/23/2011  3/23/2011	Alto Private Investments Ltd. / West Clinic PC, Three Medical Centers in Memphis, Tennessee Atlas Therapeutics Corporation (OTCBB:ATTH) / Peak Wellness, Inc. Broadstone Net Lease, Inc. / Tower Radiology, Four Radiology Centers Cardiovascular Consultants, Ltd. / Heart Clinic, P.C. CareCentrix, Inc. / Sleep Management Solutions LLC Centre De Readaptation Gabrielle Major / Centre De Readaptation Lisette Dupras  Centre De Readaptation Gabrielle Major / Fondation Des Services De Réadaptation L'intégrale Concentra, Inc. / Cascade Occupational Medicine Physicians Inc. Concentra, Inc. / Immediate Medical Care Center, P.A. DaVita, Inc. (NYSE:DVA) / DSI Renal, Inc. EmCare, Inc. / North Pinellas Anesthesia Associates, PA and Northwood Anesthesia Associates, LLC Family Lifeline / Children's Health Involving Parents Haight Ashbury Free Clinics Inc. / Walden House, Inc. Healthcare Of Today, Inc. / Nevada Adult Day Healthcare Centers, Inc. IMD Companies, Inc. (OTCPK:ICBU) /	\$9.8 \$4.7 \$14.5 NA	NA N	NA N	NA N	NA N	Primary and secondary prevention services for pregnant women and families with children up to the age of 6 years.  Behavioral health and substance abuse services and tools folions offers and therapeutic solutions.

Data	Associated Taxas	Deine	Target	Target EBITDA <sup>2</sup>	Price/	Price/ EBITDA <sup>2</sup>	Townst Donorinsian
Date	Acquirer/ Target	Price	Revenue	EBIIDA	Revenue	EBIIDA	Target Description
1/7/2011	John A. Johnson / Twin Valley Behavioral Healthcare	\$1.7	NA	NA	NA	NA	Operates as a psychiatry hospital.
2/11/2011	Kelli Junker / Kenneth B. Schwarz, D.D.S., Inc.	NA	NA	NA	NA	NA	Dental services.
Annouced	Kindred Healthcare Inc. (NYSE:KND) / Rehabcare Group Inc. (NYSE:RHB)	\$1,262.5	\$1,329.4	\$164.8	1.0x	7.7x	Rehabilitation program management services in hospitals, skilled nursing facilities, outpatient facilities, and other long-term care facilities.
Annouced	Lakeland Radiologists, Ltd. /	NA	NA	NA	NA	NA	Radiology services.
1/14/2011	Virtual Radiologic Corporation, Medical Practice Lourdes Health System / Associated Cardiovascular Consultants, P.A.	NA	NA	NA	NA	NA	A doctor cardiology group practice, provides cardiovascular diseases treatment and prevention services for adults.
1/3/2011	MEDNAX, Inc. (NYSE:MD) / Neonatal Medical Associates, Inc.	NA	NA	NA	NA	NA	14 physicians who provide neonatal services.
2/14/2011	MedStar Health, Inc. / Cardiology Associates P.C.	NA	NA	NA	NA	NA	Cardiovascular healthcare services.
1/1/2011	Memorial Health Care System, Inc. /	NA	NA	NA	NA	NA	Operates as a cardiovascular diagnostic, treatment, research, and rehabilitation center.
1/1/2011	Chattanooga Heart Institute  MemorialCare Medical Foundation /  Memorial Prompt Care Medical Group, Inc.	\$8.0	NA	N/A	NA	NA	Medical clinics that offer services in the areas of immunizations and physicals, pap smears, cardiac stress testing, school and sports physicals, pre-employment physicals, medication dispensing, and vaccinations.
Annouced	Metcare of Florida, Inc. /	NA	NA	NA	NA	NA	Owns and operates family clinic.
3/30/2011	Ladia & Ladia. M.D.s, P.A. Nautic Partners, LLC /	NA	NA	NA	NA	NA	Owns and operates rehabilitation facilities.
1/4/2011	Reliant Hospital Partners, LLC OMERS Private Equity/ CBI Health	NA	NA	NA	NA	NA	Community and hospital-based clinics, provides services in physiotherapy, occupational, and exercise therapies, as well as offers massage therapy, physician, and chiropractic services.
3/15/2011	Outpatient Imaging Affiliates, LLC / Diagnostic Health Corporation, Diagnostic Health Memphis at 5130 Stage Road	NA	NA	NA	NA	NA	Magnetic resonance imaging (MRI) services.
3/14/2011	Outpatient Imaging Affiliates, LLC / Diagnostic Health Corporation, Seven Outpatient Imaging Centers	NA	NA	NA	NA	NA	Seven outpatient imaging centers which provide diagnostic imaging services.
1/14/2011	Pace Homecare Services Inc. / Physical Relief Health Care Services	NA	NA	NA	NA	NA	Health care services to homes, institutions, schools, and clinics.
Annouced	PHC Inc. (AMEX:PHC) /	\$21.5	\$15.0	NA	1.4x	NA	A psychiatric hospital.
1/11/2011	MeadowWood Behavioral Health System Pinnacle Treatment Centers, Inc. / Endeavor House Inc.	NA	NA	NA	NA	NA	Alcoholism and drug addiction treatment services.
1/31/2011	Planned Parenthood of the Heartland / Planned Parenthood of East Central lowa	NA	NA	NA	NA	NA	Healthcare services, education, and advocacy to underserved women and men in the community.
2/1/2011	Plus One Health Management, Inc. / Fitness Works At Work, Inc.	NA	NA	NA	NA	NA	Fitness training and healthcare consulting services.
2/15/2011	Prime Health Services, Inc. / CoreChoice Inc.	NA	NA	NA	NA	NA	Radiology network services.
3/2/2011	ProMed Properties (CA), Inc. / 49,000-Square-Foot Five-Storey Medical Office Building in Mississauga	NA	NA	NA	NA	NA	Medical Office Building tenanted with more than 35 physicians of various specialties, pharmacy, laboratory, and diagnostic imaging.
3/2/2011	ProMed Properties (CA), Inc. /	NA	NA	NA	NA	NA	A five story medical office building spread over an area of
1/27/2011	Kent Professional Building ProMed Properties (CA), Inc. / 61,000 square foot, Three-Story Medical Office Building on	\$15.6	NA	NA	NA	NA	42,000-square-foot. A 61,000 square foot, three-story medical office building.
3/1/2011	the South Shore of Montreal Radiation Therapy Services International, Inc. /	\$111.1	\$53.1	NA	2.1x	NA	Owns and operates cancer treatment facilities.
3/1/2011	Medical Developers, LLC Radiology Associates of North Texas, P.A. /	NA	NA	NA	NA	NA	Radiology, diagnostic, and therapeutic services.
3/1/2011	Grapevine Radiology Associates Radiology Associates of North Texas, P.A. / SOUTHWEST IMAGING AND INTERVENTIONAL	NA	NA	NA	NA	NA	Diagnostic imaging, interventional radiology, and nuclear medicine professional services.
Annouced	SERVICES, PA RadNet, Inc. (NasdaqGM:RDNT) / Diagnostic Health Corporation, Five Multi-Modality Imaging Centers In Maryland	NA	NA	NA	NA	NA	Five healthcare centers which offer outpatient diagnostic imaging services, which includes magnetic resonance imaging (MRI), computed tomography (CT), ultrasound,
1/12/2011	Recovery Now TV / Rainbow Bridge Community Services, Inc.	NA	NA	NA	NA	NA	mammography, and x-ray.  Drug and alcohol rehabilitation, mental health, and dual diagnosis treatment services to lesbian, gay, bisexual, and transgender adults.
1/14/2011	Seattle Reproductive Medicine, Inc. / Northwest Center for Reproductive Sciences LLC	NA	\$5.0	NA	NA	NA	Fertility treatments, as well as cultural and sexual orientation for infertile couples.
Annouced	Sleep Science Inc. / Arete Sleep LLC	\$1.9	NA	NA	NA	NA	Sleep medicine and total patient care for diagnostic polysomnography, continuous positive airway pressure titration, PSG with CPAP therapy trial, multiple sleep latency, and maintenance of wakefulness tests, as well as sleep management services.
1/31/2011	SSM Cancer Care Inc. / Missouri Cancer Care P.C.	NA	NA	NA	NA	NA	Provides chemotherapy/radiation services, as well as diagnoses and treats cancerous and non-cancerous blood disorders.
2/4/2011	St. Edward Mercy Health System, Inc. /	NA	NA	NA	NA	NA	Orthopedic and neurosurgical care clinic.
3/23/2011	Mercy Clinic River Valley Musculoskeletal Center St. Elizabeth Physicians / Internal Medicine Associates of Northern Kentucky, PSC	NA	NA	NA	NA	NA	Healthcare physician services.

Date	Acquirer/ Target	Price	Target Revenue	Target EBITDA <sup>2</sup>	Price/ Revenue	Price/ EBITDA <sup>2</sup>	Target Description
2/11/2011	Swedishamerican Health System Corporation / SwedishAmerican Medical Group/Lundholm Orthopedics	NA	NA	NA	NA	NA	Orthopedic surgical and medical services.
1/13/2011	Trihealth, Inc. / Health First Physicians LLC	NA	NA	NA	NA	NA	Healthcare services that include inpatient and outpatient surgery, robotic-assisted surgery, cancer care, digestive health care, integrative health and medicine, musculoskeletal and rehabilitation, seniors' health, trauma, sleep center, and vascular center services.
2/1/2011	U.S. Healthworks, Inc. / Two Medical Centers in South Florida	NA	NA	NA	NA	NA	Two Medical Centers offering occupational medicine services including, diagnosis and treatment for injury and illness, preventive services, pre-employment and post-offer exams and screening, and return-to-work rehabilitative care.
2/1/2011	Undisclosed Buyer / AFO Imaging, Inc.	NA	NA	NA	NA	NA	Professional imaging services such as MRI, CT scanning, and X-ray.
Annouced	University of Kansas Cancer Center / Kansas City Cancer Center, LLC	NA	NA	NA	NA	NA	Oncology physician practice, provides cancer care treatment services.
2/21/2011	Urgent Cares of America, Inc. /	NA	NA	NA	NA	NA	Provides urgent care services for minor health and injury
Annouced	Tri-City Express Care, PLLC Vantage Oncology, Inc. /	NA	NA	NA	NA	NA	care. Healthcare services through partnerships with radiation
1/1/2011	Physician Oncology Services, L.P. Wyoming Valley Health Care System, Inc. / Intermountain Medical Group	NA	NA	NA	NA	NA	oncology centers and physicians.  Health care services to individuals and families.
MEAN (NON	•				1.6x 1.7x	7.7x 7.7x	
		22.0				7117	
Annouced	AdCare Health Systems Inc. (AMEX:ADK) /	PRO NA	VIDERS - LO NA	NG-TERM C	ARE NA	NA	Four Skilled Nursing Facilities comprising 416 beds and
	Four Skilled Nursing Facilities in Arkansas						offering healthcare services.
3/31/2011	Amica Mature Lifestyles Inc. (TSX:ACC) / Amica at Bayview	\$28.2	\$8.2	NA	3.5x	NA	Owns and operates retirement homes.
2/23/2011	Brookdale Senior Living Inc. (NYSE:BKD) / 2 Communities with 108 Units	\$19.0	NA	NA	NA	NA	2 residential communities each comprised of 108 units.
1/13/2011	Brookdale Senior Living Inc. (NYSE:BKD) / 12 Communities in Oklahoma and Texas	\$31.3	NA	NA	NA	NA	12 Communities in two states comprises senior living communities of 421 units.
1/5/2011	Ciena Healthcare Management, Inc.; Regency Healthcare Management, LLC /	NA	NA	NA	NA	NA	Operates a nursing center.
Annouced	Courtland Gardens Health Center, Inc. Clarinda Regional Health Center Inc. /	\$1.1	NA	NA	NA	NA	Owns and operates a nursing facility.
Annouced	Goldenrod Manor Care Center Cornerstone Healthcare Plus REIT Inc. /	\$9.0	NA	NA	NA	NA	86 unit/100 bed assisted living facility.
1/14/2011	Sunrise Senior Living, Inc., Sunrise of Allentown Cornerstone Healthcare Plus REIT Inc. /	\$10.8	NA	NA	NA	NA	69 unit assisted living and memory care facility.
Annouced	Forestview Manor Facility In Meredith, New Hampshire Covenant Group, Inc.; Legend Retirement Corp. / Tomball Regional Medical Center, The Heritage Retirement	NA	NA	NA	NA	NA	A retirement community.
3/18/2011	Community in Tomball Ensign Group, Inc. (NasdaqGS:ENSG) /	NA	NA	NA	NA	NA	Comprises healthcare facilities including a 125-bed assisted
2/4/2011	Lexington and Victoria Care Center Ensign Group, Inc. (NasdaqGS:ENSG) /	NA	NA	NA	NA	NA	living facility and a 188-bed skilled nursing facility.  Not-for-profit senior care facility.
1/14/2011	CHRISTUS St. Joseph Villa HCP, Inc. (NYSE:HCP) /	\$862.8	\$83.5	\$78.8	NM	11.0x	
	HCP Ventures II, LLC						
Annouced	Health Care REIT Inc. (NYSE:HCN) / Four Combination Senior Housing Facilities Located In Chicago and New York	\$141.0	NA	NA	NA	NA	Four Combination Senior Housing Facilities comprises 628 units.
3/29/2011	Health Care REIT Inc. (NYSE:HCN) / US Seniors Housing Portfolio	\$910.1	NA	NA	NA	NA	34 senior living communities.
1/31/2011	Health Care REIT Inc. (NYSE:HCN); Silverado Senior Living, Inc. / 18 Senior Housing Facilities	NA	NA	NA	NA	NA	18 Senior Housing Facilities comprises senior living facilities with 1,454 beds.
Annouced	LTC Properties Inc. (NYSE:LTC) /	\$52.0	NA	NA	NA	NA	Four Skilled Nursing Properties with 524 Licensed Beds.
Annouced	Four Skilled Nursing Properties with 524 Licensed Beds LTC Properties Inc. (NYSE:LTC) / Two Health Care Facilities in South Carolina	\$11.5	NA	NA	NA	NA	Two Health Care Facilities comprises a nursing property with 98 licensed beds and long-term care comprising 20 licensed skilled nursing beds, 40 assisted living units, 34 independent
2/15/2011	Medical Properties Trust Inc. (NYSE:MPW) /	\$99.5	NA	NA	NA	NA	living units, and 19 cottages and patio homes.
3/19/2011	Three Long-Term Acute Care Hospital Facilities Mission Healthcare LLC /	NA	NA NA	NA NA	NA NA	NA NA	total of 220 beds.  Combined services that provides social, rehabilitative and
	Belle Fourche Regional Senior and David M. Dorsett Regional Senior and Sunpointe Regional Senior					NA NA	professional services plus senior care and related healthcare services in a nursing home.
2/4/2011	National Church Residences, Inc. / Legacy Village	\$5.1	NA NA	NA NA	NA NA		Assisted living center which covers an area of 48 acres with 36 homes.
3/31/2011	Nationwide Health Properties Inc. (NYSE:NHP) / Arbor Rose Senior Care, LLC, Property at 6033 Arbor Ave.	\$12.0	NA	NA	NA	NA	Assisted living center comprised of 76 beds.
1/12/2011	Nationwide Health Properties Inc. (NYSE:NHP) / McGuire Group, Four Nursing Homes in Erie County, One in Niagara County and One on Long Island	\$99.9	NA	NA	NA	NA	Comprises six nursing homes.
2/1/2011	Platinum Health Care LLC / Deaconess Long Term Care, Inc., Eleven Long Term Care Facilities in Missouri	\$27.2	NA	NA	NA	NA	11 long term care facilities consisting 852 licensed skilled nursing beds and 128 assisted living beds.

Date	Acquirer/ Target	Price	Target Revenue	Target EBITDA <sup>2</sup>	Price/ Revenue	Price/ EBITDA <sup>2</sup>	Target Description
Annouced	Senior Housing Properties Trust (NYSE:SNH) / 20 Senior Living Communities In North Carolina, South Carolina, Florida, Virginia and Georgia	\$304.0	NA	NA	NA	NA	Independent and assisted living communities comprises 2,111 living units which includes 814 independent living apartments, 939 assisted living suites, 311 suites which offer specialized Alzheimer's care, and 47 skilled nursing beds.
1/10/2011	Sunrise Senior Living Investments, Inc.; CNL Income Partners, LP / 29 Senior Living Facilities	\$262.0	NA	NA	NA	NA	Senior Living Facilities that consists of a 29 senior-property portfolio.
Annouced	Transitions Healthcare LLC / Green Acres Nursing & Rehabilitation Center	\$6.1	NA	NA	NA	NA	Operates as a nursing home.
•	G-TERM CARE) DNG-TERM CARE)				3.5x 3.5x	11.0x 11.0x	
			PROVIDER	S - ACUTE			
1/13/2011	Acadiana Management Group, LLC /	NA	NA	NA NA	NA	NA	Acute long-term care hospitals, one with approximately 37
3/31/2011	Edmond Specialty Hospital and Wichita Specialty Hospital  Atlantic Health System, Inc. /	NA	NA	NA	NA	NA	beds and the other approximately 26 beds.  Owns and operates a hospital and offers healthcare services.
	Newton Memorial Hospital						· · · · · · · · · · · · · · · · · · ·
Annouced	Avanti Health System, LLC / Coast Plaza Hospital, LP	NA	NA	NA	NA	NA	Operates a hospital. It offers services in the areas of Alzheimer's program, cosmetic surgery, critical care, diabetes care, emergency, eye care, laboratory, pain management, pharmacy, podiatry, physical therapy, radiology, and wound care.
2/1/2011	Baptist Health System Inc. / Heart & Vascular Institute Of Texas, Inc.	NA	NA	NA	NA	NA	Medical and surgical care services for cardiovascular diseases.
1/10/2011	BlueStone Real Estate Capital LLC / Temple Northeastern Hospital	NA	NA	NA	NA	NA	A hospital which provides healthcare services.
1/25/2011	Carolina Neurosurgery & Spine Associates, P.A.; Moses Cone Health System, Inc.; Vanguard Brain & Spine Specialists, P.A. / Triad Surgery Center	NA	NA	NA	NA	NA	Comprises specialty surgery center including, three operating rooms and two procedure rooms covering an area of 10,800-square-foot.
3/31/2011	Central DuPage Health, Inc. / Delnor Community Hospital Inc.	NA	\$205.0	NA	NA	NA	Operates hospital, health and wellness, and senior living facilities.
1/20/2011	Centric Health Corp. (TSX:CHH) / Surgical Spaces Inc.	\$23.8	NA	NA	NA	NA	
Annouced	Clear Lake Regional Medical Center, Inc. / CHCA Mainland L.P.	NA	NA	NA	NA	NA	Healthcare facilities.
Annouced	Community Health Systems, Inc. (NYSE:CYH) / Mercy Health Partners, Inc.	\$150.0	NA	NA	NA	NA	Acute and special care hospitals, and outpatient centers.
Annouced	Edleun Group, Inc. (TSXV:EDU) / Child Care Operations at Five Centres in Greater Vancouver and Kelowna	\$4.2	NA	NA	NA	NA	Five child healthcare facilities with a total licensed capacity of 422 spaces.
1/14/2011	Fairfield Medical Center / River View Surgery Center	\$8.5	NA	NA	NA	NA	Outpatient surgery services for patients, families, and community.
2/8/2011	Group of more than 40 Doctors / Oakland Physicians Medical Center, L.L.C.	\$8.6	NM	NA	NA	NA	Acute-care hospital. The hospital offers inpatient as well as outpatient services. It also provides home health services.
1/31/2011	Grubb & Ellis Equity Advisors, LLC; Grubb & Ellis Healthcare REIT II, Inc. / Landmark Hospital of Columbia	\$12.2	NA	NA	NA	NA	A hospital that provides 42 private patient rooms.
Annouced	Healthcare Of Today, Inc. / Physicians Hospital System	NA	NA	NA	NA	NA	A network of physician-owned facilities, provides healthcare services to patients, team members, physicians, and families.
Annouced	Hutchinson Clinic, P.A. / Medical Center, Main Building Business	NA	NA	NA	NA	NA	A healthcare facility that provides audiology, cardiopulmonary, laboratory, ambulatory surgery, dialysis, endoscopy, optical, pharmacy, and physical therapy services.
Annouced	IASIS Healthcare LLC / SJ Medical Center. LLC	NA	\$245.0	NA	NA	NA	General acute care medical center.
3/23/2011	IPC The Hospitalist Company, Inc. (NasdaqGS:IPCM) /	NA	NA	NA	NA	NA	Acute care services.
Annouced	Mid-Michigan Hospitalist Group, PC Irving Place Capital / National Surgical Hospitals, Inc.	NA	NA	NA	NA	NA	Engages in the ownership, operation, development, and management of surgical hospitals and surgery centers in
1/4/2011	Medical Properties Trust Inc. (NYSE:MPW) /	\$17.1	NA	NA	NA	NA	partnership with physicians. Comprises an acute care hospital.
2/15/2011	Real Estate Of Gilbert Hospital Of Phoenix, Arizona  Medical Properties Trust Inc. (NYSE:MPW); Vibra  Healthcare, LLC /	NA	NA	NA	NA	NA	Operates as a hospital that offers cardiac care, sports medicine, and physical therapy, as well as women's health
Annouced	Atrium Medical Center  National Surgical Hospitals, Inc. /	NA	NA	NA	NA	NA	care services.  Hospital provides healthcare services.
3/1/2011	Lafayette Surgical Specialty Hospital North Country Health Services /	NA	NA	NA	NA	NA	Not-for-profit healthcare system.
1/11/2011	Sanford Health of Northern Minnesota  Northstar Healthcare Inc. (TSX:NHC) / Palladium for Surgery - Dallas Ltd.	\$2.2	NA	NA	NA	NA	Ambulatory surgery center with three operating rooms and one treatment room for ENT, orthopedics, pain management,
1/11/2011	Northstar Healthcare Inc. (TSX:NHC) /	\$1.1	NA	NA	NA	NA	general surgery, and podiatric surgery. Ambulatory surgery center.
Annouced	Palladium for Surgery - Houston, Ltd. Omri of Pensacola, Inc. /	NA	NA	NA	NA	NA	Acute care general medical surgical hospital.
Annouced	Healthmark Regional Medical Center Provena Health/	NA	NA	NA	NA	NA	Non-profit organization that owns and operates hospitals and
-	Resurrection Health Care Corporation						healthcare centers.

Date	Acquirer/Target	Price	Target Revenue	Target EBITDA <sup>2</sup>	Price/ Revenue	Price/ EBITDA <sup>2</sup>	Target Description
Annouced	RegionalCare Hospital Partners, Inc. /	NA	NA	NA	NA	NA	Non-profit hospital that provides health care services.
Annouced	Cheyenne Regional Medical Center RegionalCare Hospital Partners, Inc. /	NA	NA	NA	NA	NA	Operates community hospitals.
1/31/2011	Landmark Medical Center, Inc.  Richard Levin and other local investors /	NA	NA	NA	NA	NA	Consists of a 262 bed community hospital that focuses on
Annouced	St. John Detroit Riverview Hospital Sabra Health Care REIT, Inc. /	\$62.7	NA	NA	NA	NA	geriatric care, obstetrics, and gynecology.  A 70-bed acute care hospital.
Annouced	Texas Regional Medical Center Ltd. Saint Agnes Medical Center /	NA NA	NA	NA	NA	NA	Surgery and post-surgical care services for patients.
1/10/2011	Fresno Surgical Hospital Sisters Of Mercy Health System, Inc. /	\$0.1	NA	NA NA	NA NA	NA NA	A 25 bed hospital.
1/1/2011	RHA Tishomingo, LLC Tampa Bay Heart Institute at Northside Hospital /	NA NA	NA.	NA NA	NA NA		Cardiovascular group that offers various programs and
17172011	Heart & Vascular Institute of Florida (South Care Center)	INA	INA	ING	INA	INA	services covering the entire spectrum of cardiovascular medicine, which include Berkely heart labs cholesterol levels, coronary interventions, peripheral interventions, arrhythmia care, and coumadin clinic services.
Annouced	Trinity Health Corporation / Loyola University Health System	NA	NA	NA	NA	NA	Academic medical centers.
Annouced	Upstate Medical University / Community-General Hospital	NA	NA	NA	NA	NA	Healthcare services that include medical and surgical care, emergency, intensive care, acute rehabilitation, inpatient psychiatric care, obstetric, orthopedic, gynecological, nutrition counseling, and weight loss programs.
3/30/2011	WellTek Incorporated (OTCPK:WTKN) / Stem Cells for Hope, Inc.	\$1.5	NA	NA	NA	NA	Owns and operates clinics which provides Stem Cell transplantation therapy.
3/1/2011	West Virginia United Health System, Inc. / St. Joseph's Hospital	NA	NA	NA	NA	NA	Hospital that offers acute medical care and surgical services on an inpatient and outpatient basis
Annouced	Yale-New Haven Hospital, Inc. / Hospital Of St. Raphael Physicians Ipa Ii, Inc.	NA	NA	NA	NA	NA	Community teaching hospita that, provides patient care and medical education services.
MEAN (ACU MEDIAN (AC	•				NA NA	NA NA	
MEAN (PRO					2.5x 2.1x	8.4x 7.7x	
		BBO	DUCTS OLI	NICAL DEVI	050		
Annouced	Accuray Incorporated (NasdaqGS:ARAY) /	\$126.2	DUCTS - CLI \$195.4	NICAL DEVI	0.6x	NM	Radiation solutions to treat a range of cancer types.
Annouced	TomoTherapy Incorporated (NasdaqGS:TOMO) Align Technology Inc. (NasdaqGS:ALGN) /	\$190.0	NA	NA NA	NA	NA NA	3-D digital and CAD/CAM solutions for orthodontic and
Annouced	Cadent, Inc. Arthrex, Inc. /	\$10.0	NA NA	NA NA	NA NA	NA NA	dentistry industries.  Manufactures joint arthroplasty products such as hip and
Annouced	Cardo Medical, Inc., Joint Arthroplasty Division Aumento Capital Corporation (TSXV:ATO.P) /	NA.	NA	NA.	NA	NA	knee assets.  Produces eye-centric products and services that help eye
	Annidis Health Systems Corp.						care professionals to screen, detect, diagnose, treat, and manage ocular diseases.
Annouced	Bacterin International Holdings, Inc. (AMEX:BONE) / Robinson MedSurg, LLC	\$2.0	NA	NA	NA	NA	Distributes implantable medical devices for maxillofacial, craniofacial, and orthopedic uses.
3/15/2011	Biomedical Structures, LLC / Concordia Medical LLC	NA	NA	NA	NA	NA	Develops and manufactures fiber based medical implants and scaffolds for regenerative medicines.
Annouced	Boston Scientific Corporation (NYSE:BSX) / ReVascular Therapeutics, Inc.	NA	NA	NA	NA	NA	Develops percutaneous medical devices to reopen occluded vessels.
3/3/2011	Boston Scientific Corporation (NYSE:BSX) / Atritech, Inc.	\$375.0	NA	NA	NA	NA	Engages in the development of minimally invasive technologies for the prevention of atrial fibrillation related stroke.
1/5/2011	Boston Scientific Corporation (NYSE:BSX) / IntElect Medical, Inc.	\$70.6	NA	NA	NA	NA	Develops and commercializes deep brain stimulation (DBS) therapies and technology for patients suffering with disabilities from stroke and traumatic brain injury.
1/4/2011	Boston Scientific Corporation (NYSE:BSX) / Sadra Medical, Inc.	\$417.4	NA	NA	NA	NA	Develops new therapies for the treatment of aortic valve disease.
Annouced	CryoLife Inc. (NYSE:CRY) / Cardiogenesis Corporation (OTCPK:CGCP)	\$19.7	\$11.3	NM	1.8x	NM	Designs, develops, and distributes laser-based surgical products and disposable fiber-optic accessories for the treatment of cardiac ischemia associated with advanced cardiovascular disease through laser myocardial
2/2/2011	Cynosure, Inc. (NasdaqGM:CYNO) /	\$2.5	\$5.0	NA	0.5x	NA	revascularization.  Body shaping technologies.
Annouced	Elemé Medical Inc. Eckert & Ziegler Strahlen & Medizintechnik AG (XTRA:EUZ) /	\$60.6	\$82.2	\$11.2	0.7x	5.4x	Medical device company serving the cancer treatment and surgical markets.
3/11/2011	Theragenics Corp. (NYSE:TGX) Edwards Lifesciences Corp. (NYSE:EW) / Embrella Cardiovascular, Inc.	NA	NA	NA	NA	NA	A system to enhance embolic cerebral protection, enabling interventionalists to reduce the frequency of embolic strokes
3/8/2011	Fresenius Medical Care AG KGAA (DB:FME) / HemaMetrics, Inc.	NA	NA	NA	NA	NA	during cardiovascular procedures.  Manufactures, markets, and distributes solutions for the non-invasive blood measurement of hematocrit, hemoglobin, percent oxygen saturation, and percent blood volume change.
1/12/2011	Globus Medical, Inc. /	NA	NA	NA	NA	NA	Develops and commercializes surgical devices for the
1/6/2011	Facet Solutions, Inc. Hologic Inc. (NasdaqGS:HOLX) /	\$353.9	NA	NA	NA	NA	treatment of facet-related spinal disorders.  Design and development of medical devices for treating
3/10/2011	Interlace Medical, Inc. IDEX Corporation (NYSE:IEX) /	\$17.3	\$17.2	\$1.0	1.0x	17.5x	gynecological diseases and conditions.  Engages in the production and marketing of fluid materials
	Microfluidics International Corporation						processing systems.

Date	Acquirer/ Target	Price	Target Revenue	Target EBITDA <sup>2</sup>	Price/ Revenue	Price/ EBITDA <sup>2</sup>	Target Description
3/10/2011	InfuSystem Holdings, Inc. (AMEX:INFU) / Star Infusion and Compression Therapies, LLC	NA	NA	NA	NA	NA	Manufactures and distributes ambulatory infusion pumps to oncologists.
1/26/2011	Inverness Graham Investments / TechDevice Corporation	NA	NA	NA	NA	NA	Develops and manufactures catheters and components, coils, ground cores, and finished guidewires for endosurgical and interventional applications.
2/2/2011	Linsalata Capital Partners / NeuroTherm, Inc.	NA	NA	NA	NA	NA	Designs, develops, and manufactures radiofrequency (RF) generators and related consumables for the treatment of chronic pain.
1/13/2011	Medtronic, Inc. (NYSE:MDT) / Ardian, Inc.	\$797.8	NA	NA	NA	NA	Develops catheter-based treatment for diseases related to sympathetic hyperactivity, including hypertension, chronic kidney disease, metabolic syndrome, and heart failure.
2/1/2011	Novadaq Corp. / TMR Business	\$1.7	NA	NA	NA	NA	Developed a surgical technique involving transmyocardial laser revascularization which helps in treating inoperable heart disease in people with persistent angina.
Annouced	River Medtech Inc. / Cardima, Inc. (OTCPK:CADM.Q)	\$0.4	\$3.0	NM	0.1x	NM	Design, development, manufacture, and marketing of products for the diagnosis and treatment of cardiac arrhythmias, including atrial fibrillation and ventricular tachycardia.
2/11/2011	Sonoma Orthopedic Products, Inc. /	NA	NA	NA	NA	NA	Intellectual property, assets, and licenses related to
1/3/2011	NovaLign Orthopaedics, Inc., Certain Key Assets Stryker Corp. (NYSE:SYK) / Boston Scientific Corporation, Neurovascular Division	\$1,500.0	\$348.0	NA	NA	NA	intramedullary system for fracture fixation.  Devices for the treatment of neurovascular disease which includes detachable coils, stents, microcatheters, and acide videous feet.
1/10/2011	Teleflex Incorporated (NYSE:TFX) /	\$55.0	NA	NA	NA	NA	guidewires.  Creates, develops, and commercializes vascular navigation
1/17/2011	VasoNova, Inc. Thuasne North America, Inc. / Townsend Design, Inc.	NA	\$19.0	NA	NA	NA	systems for healthcare providers and clinicians.  Manufactures and distributes orthopedic braces for knee injuries and pain, ankle instabilities, and various medical conditions.
Annouced	Undisclosed Buyer / PuriCore plc., Endoscopy Division	\$17.0	\$25.3	NA	0.7x	NA	
2/28/2011	Veniti Limited / Varix Medical Corporation	NA	NA	NA	NA	NA	Develops products for the minimally invasive treatment of chronic venous insufficiency.
•	NICAL DEVICES) LINICAL DEVICES)				0.8x 0.7x	11.4x 11.4x	
		PROPU	OTO NON				
2/18/2011	Becton, Dickinson and Company (NYSE:BDX) /	PRODU NA	NA	CLINICAL DE NA		NIA	Develops and markets C6 Flow Cytometer, CFlow software
	Accuri Instruments, Inc.				NA	NA	and CSampler and also offers support services.
4/4/2011	Bruker Corporation (NasdaqGS:BRKR) / Bruker-Michrom Inc.	NA	\$3.0	NA	NA	NA	LCMS instruments, accessories, and consumables for proteomics researchers.
3/11/2011	Chemat Technology Inc. / DAC International Inc, Surfacing System Product Line	NA	NA	NA	NA	NA	surfacing system product line.
Annouced	Danaher Corp. (NYSE:DHR) / Beckman Coulter Inc. (NYSE:BEC)	\$6,852.8	\$3,663.4	\$796.6	1.9x	8.6x	for clinical laboratories worldwide.
3/4/2011	Ecolab Inc. (NYSE:ECL) / O.R. Solutions, Inc.	\$260.0	\$55.0	NA	4.7x	NA	irrigation solution warming systems.
1/24/2011	Entologi Limited / RTS Life Science LLC	\$2.9	NA	NA	NA	NA	Develops, manufactures, and supplies scientific instruments for pharmaceutical and medical industries.
1/31/2011	IntegenX, Inc. / GenVault Corporation	NA	NA	NA	NA	NA	Bio sample workflow, transport, and storage solutions for genomic medicine, discovery, and identification applications
1/12/2011	Origio a/s (OB:ORO) /	\$1.1	NA	NA	NA	NA	Develops microscale technologies that enable fertility
Annouced	Incept BioSystems, Inc. Terumo Corporation (TSE:4543) / CaridianBCT, Inc.	\$2,625.0	\$524.0	\$182.0	5.0x	14.4x	specialists to treat infertility.  Develops and commercializes technology, products, and services in the areas of apheresis collections, therapeutic apheresis, cell therapy, whole blood processing, and pathogen reduction.
2/2/2011	Trinity Biotech plc (NasdaqGS:TRIB) / Phoenix Bio-Tech Corporation	\$2.5	\$1.3	NA	2.0x	NA	Medical diagnostic products and technical services for manual and custom automation of diagnostic systems.
	N-CLINICAL DEVICES) ON-CLINICAL DEVICES)				3.4x 3.4x	11.5x 11.5x	7 .
		PR	ODUCTS - D	DISPOSABLE	S		
1/4/2011	DJO Global, Inc. / Elastic Therapy, Inc.	NA	\$26.0	NA	NA	NA	Designs and manufactures therapeutic compression hosiery, elastic health supports, and specialty knitted products for venous disorders of the legs, leg edema, and the prevention
1/4/2011	LMA North America, Inc. / Wolfe Tory Medical, Inc.	\$13.1	NA	NA	NA	NA	of leg ulcers.  Designs, develops, manufactures, and markets disposable medical devices for the healthcare providers.
•	POSABLES) ISPOSABLES)				NA NA	NA NA	
		D.C.	PODUCTS -	COMMERCIA			
2/28/2011	Acme United Corp. (AMEX:ACU) /	\$3.4	\$5.4	NA NA	0.6x	NA	Develops and manufactures medical and first aid kits.
3/28/2011	Pac-Kit Safety Equipment Co., Inc. Medwell Capital Corp. (TSXV:MWC) /	\$6.6	\$2.9	NM	2.3x	NM	Manufactures, commercializes, and markets rapid
3/20/20 I I	Spectral Diagnostics Inc. (TSX':MVC)/	φο.σ	φ2.9	IVIVI	2.3X	INIVI	diagnostics and various proprietary reagents.

Date	Acquirer/ Target	Price	Target Revenue	Target EBITDA <sup>2</sup>	Price/ Revenue	Price/ EBITDA <sup>2</sup>	Target Description
3/25/2011	Optinova AB / Medicine Lake Extrusions. Inc.	NA	NA	NA	NA	NA	Offers manufactured components for medical devices.
2/28/2011	Prairie Capital, L.P.; Skyline Global Partners, LLC / Winning Laboratories Inc.	NA	NA	NA	NA	NA	Softgel encapsulation, capsule printing and packaging, and warehousing services. Its products and services include design and formulation, packaging, and glass or plastic containers for the food and HBA industries.
1/4/2011	Precision Dynamics Corporation / St. John Companies, Inc.	NA	NA	NA	NA	NA	Manufactures and distributes patient identification, labels, medical imaging, and medical records products.
1/20/2011	PSS World Medical Inc. (NasdaqGS:PSSI) /	\$42.0	NA	NA	NA	NA	Develops integrated dispensing solutions and provides
2/1/2011	Dispensing Solutions, Inc. Sekisui Medical Co., Ltd. / Genzyme Diagnostics	\$265.0	\$167.0	NA	1.6x	NA	prepackaging services.  Manufactures diagnostic intermediates/critical raw materials finished reagent kits that used in clinical chemistry analyzers and point of care rapid tests.
Annouced	Thermo Fisher Scientific, Inc. (NYSE:TMO) / Becton, Dickinson and Company, Certain Assets of Polystyrene Roller Bottle Product Line	NA	NA	NA	NA	NA	Comprises certain assets of the polystyrene roller bottle product line.
MEAN (COM MEDIAN (CO	IMERCIAL) DMMERCIAL)				1.5x 1.6x	NA NA	
	·						
	DIO OLI LILI.			CONSUMER		N14	
Annouced	DJO Global, Inc. / Dr. Comfort, LLC	\$254.6	\$71.8	NA	3.6x	NA	
Annouced	Blue Gold Beverages Inc. (OTCPK:BGBV) / Epic Nutrition, LLC	NA	NA	NA	NA	NA	Manufactures and distributes dietary supplements.
Annouced	Advanced Orthomolecular Research Inc. / OVOS Natural Health Inc.	\$1.0	NA	NA	NA	NA	Manufactures and commercializes natural health supplement products.
3/16/2011	Joseph Noel / Medical Alarm Concepts Holding, Inc. (OTCPK:MDHI)	NA	\$0.5	NM	NA	NA	Personal response monitoring services and related products to subscribers with medical or age-related conditions.
3/11/2011	NBTY, Inc. / Vitarich Laboratories, Inc.	\$3.1	NA	NA	NA	NA	Manufactures, packages, and distributes nutraceutical products including nutritional, whole-food dietary supplements, and related personal healthcare products.
3/1/2011	Insight Pharmaceuticals Corporation / McNEIL-PPC, Inc., e.p.t® Brand	NA	NA	NA	NA	NA	Home pregnancy testing services and is available through existing retail channels.
2/23/2011	For The Earth Corp. (OTCPK:FTEC) /	NA	NA	NM	NA	NA	Engages in the production and sale of green consumable
2/15/2011	Medjet Inc. Pulse Beverage Corporation (OTCPK:PLSB) / Pulse Beverage Corporation	\$1.2	NA	NA	NA	NA	beverage which contain functional ingredients for health
2/2/2011	Patrick Soon-Shiong M.D. / Vitality, Inc.	NA	NA	NA	NA	NA	problem to motivate people to take their medications as
1/27/2011	Essilor of America, Inc. / NEA Optical, LLC and Winchester Optical Company Inc.	NA	\$13.0	NA	NA	NA	prescribed.  Combined operations that develops lenses for eye care professionals and provides finished lenses, AR coatings and optical frames.
1/25/2011	Sycamore Ventures Inc. (OTCPK:SYVN) / Whole In One Organics, Ltd.	NA	NA	NA	NA	NA	Nutritional products for mental, muscular, and cardiovascular
1/19/2011	Glanbia plc (ISE:GL9) /	\$144.0	NA	NA	NA	NA	systems and skin.  Manufactures and markets sports nutrition products.
1/12/2011	Bio-Engineered Supplements & Nutrition, Inc. Falcon Investment Advisors, LLC; Rockbridge Growth Equity, LLC /	NA	NA	NA	NA	NA	Security and safety solutions for older adults.
1/10/2011	Connect America LLC TA Associates, Inc. /	NA	NA	NA	NA	NA	Manufactures and supplies nutritional supplements to college
1/6/2011	Dymatize Enterprises, LLC  Prestige Brands Holdings Inc. (NYSE:PBH) / McNEIL-PPC, Inc., Dramamine(R) Business	\$76.0	NA	NA	NA	NA	Olympic, and professional athletic programs.  Over-the-counter motion sickness products.
	ISUMER PRODUCTS) DNSUMER PRODUCTS)				3.6x 3.6x	NA NA	
		BBOE	NICTO BU	DMACEUTIC	SAL C		
1/24/2011	Actient Pharmaceuticals, LLC /	PROD NA	DUCTS - PHA NA	ARMACEUTIO NA	NA NA	NA	Products for the treatment of erectile dysfunction.
3/23/2011	Timm Medical Technologies Inc. Ampio Pharmaceuticals, Inc. (OTCBB:AMPE) /	\$21.2	\$0.4	NA NA	NM	NA NA	
	DMI BioSciences, Inc.						treatment of human sexual dysfunction.
1/13/2011	Asantae Holdings International Inc. (TSXV:JVA) / Health Technology Resources Inc., Rights to Immune System Supplement Formula	NA	NA	NA	NA	NA NA	formulated with two immune system support ingredients Ai/E(10) and Astragalus.
1/31/2011	Ascenion GmbH / Entheogen Corporation	NA	NA	NA	NA	NA	Develops compounds for the treatment of cluster headaches
1/10/2011	Celtic Therapeutics Management, LLLP / Resolvyx Pharmaceuticals, Inc., worldwide rights to RX- 10045	NA	NA	NA	NA	NA	Worldwide rights to RX-10045 is a synthetic resolvin analog formulated for treatment of patients with chronic dry eye syndrome.
2/9/2011	Circassia Limited / Airmid Incorporated, Novel Psoriasis and Atopic Dermatitis Treatment	NA	NA	NA	NA	NA	Develops drugs for psoriasis and atopic dermatitis, PAP-1.
3/10/2011	CK Life Sciences International Holdings Inc. (SEHK:775) / Wex Pharmaceuticals Inc. (TSX:WXI)	\$44.1	NA	NM	NA	NM	Engages in the discovery, development, manufacture, and commercialization of drug products for pain management.
3/15/2011	Cortex Pharmaceuticals Inc. (OTCBB:CORX) / Biovail Laboratories International SRL, Ampakine Assets and Rights Related to Respiratory Depression	\$30.4	NA	NA	NA	NA	Comprises pharmaceutical called Ampakine compound, which acts to increase the strength of signals at connections

			Target	Target	Price/	Price/	
Date	Acquirer/ Target	Price	Revenue	EBITDA <sup>2</sup>	Revenue	EBITDA <sup>2</sup>	Target Description
3/29/2011	Dr. Reddy's Laboratories Ltd. (BSE:500124) / GlaxoSmithKline plc, Oral Penicillin Business in US	NA	NA	NA	NA	NA	Comprises right to manufacture Oral Penicillin
Annouced	Footstar Corporation; Black Horse Capital Advisors LLC / CPEX Pharmaceuticals, Inc. (NasdaqCM:CPEX)	\$57.9	\$22.1	\$3.2	2.6x	18.2x	pharmaceutical products.  Specialty pharmaceutical company, engages in the research, development, licensing, and commercialization of pharmaceutical products utilizing its validated drug delivery platform technology.
3/3/2011	Gemini Pharmaceuticals Inc. / Hogil Pharmaceutical Corporation, Sine-Off and Teldrin Families of OTC Cough/Cold Items	NA	NA	NA	NA	NA	Cold and cough pharmaceutical products.
1/14/2011	Gilead Sciences Inc. (NasdaqGS:GILD) / Arresto Biosciences, Inc.	\$225.0	NA	NA	NA	NA	Develops medicines to treat cancer and fibrotic diseases by targeting molecules from the extracellular matrix.
2/17/2011	H.I.G. Capital, LLC / Matrixx Initiatives Inc.	\$58.7	\$51.1	NM	1.2x	NM	Develops, markets, and sells over-the-counter healthcare products directly to food, drug, mass market, and wholesale warehouse retailers.
Annouced	HealthSport, Inc. (OTCBB:HSPO) / RT Holdings, LLC, Certain Operating Assets of SMI Manufacturing	NA	NA	NA	NA	NA	Comprises a current good manufacturing practices (cGMP) plant which includes the lease of the 50,000 square feet production plant; accounts receivable; inventory; machinery and equipment; certifications; and intangible assets.
Annouced	Hi Tech Pharmacal Co. Inc. (NasdaqGS:HITK) / Bausch & Lomb Incorporated, Nystatin Oral Suspension	NA	NA	NA	NA	NA	A solution for the treatment of candidiasis in the oral cavity.
2/23/2011	iBio, Inc. (AMEX:IBIO) / Kentucky BioProcessing, LLC, Orphan Drug Designation for plant-produced human alpha galactosidase A	NA	NA	NA	NA	NA	Orphan Drug Designation for plant-produced human alpha galactosidase A is a property right to develop enzyme drug for therapy of Fabry disease.
1/7/2011	llex Consumer Products Group, LLC / McNeil Consumer Healthcare, Inc., St. Joseph's Aspirin Brand	NA	NA	NA	NA	NA	Pharmaceutical drug which is used to cure aches and pains.
1/24/2011	Ligand Pharmaceuticals Inc. (NasdaqGM:LGND) / CyDex Pharmaceuticals, Inc.	\$88.9	NA	NA	5.5x	11.7x	Development and commercialization of drugs specifically designed to address limitations of current therapies.
1/4/2011	Meda AB (OM:MEDA A) / GlaxoSmithKline LLC, Two Over-The-Counter Consumer Products in U.S.	\$26.8	\$11.9	NA	2.3x	NA	Two over-the-counter pharmaceutical products.
1/20/2011	Neostem, Inc. (AMEX:NBS) / Progenitor Cell Therapy, L.L.C.	NA	\$8.1	NM	NA	NM	Supports the development and commercialization of cellular therapies.
2/3/2011	Nitto Americas, Inc. / Avecia Biotechnology, Inc.	NA	NA	NA	NA	NA	Produces cGMP quality nucleotides on a large scale for use in clinical trials.
2/15/2011	NSF International / Pharmalytica Services, LLC	NA	NA	NA	NA	NA	Contract analytical and manufacturing solutions to pharmaceutical and chemical industry clients.
2/1/2011	Paladin Labs Inc. (TSX:PLB) / Bristol-Myers Squibb Company, Tempra(R) line of products	NA	\$3.0	NA	NA	NA	Comprises pediatric brands and manufactures line of products which includes both syrup and drop formulations.
Annouced	Perrigo Co. (NasdaqGS:PRGO) / Paddock Laboratories, Inc.	\$540.0	\$200.0	NA	2.7x	NA	Manufacture, distribution, and marketing of bioequivalent generic pharmaceuticals.
1/28/2011	Pfizer Inc. (NYSE:PFE) / King Pharmaceuticals Inc.	\$3,221.6	\$1,565.4	\$349.0	2.1x	9.2x	Research and develops, manufactures, markets, and sells branded prescription pharmaceutical products.
3/15/2011	PharmStar Pharmaceuticals, Inc. (OTCPK:BMGI) / PharmStar, Inc.	NA	NA	NA	NA	NA	Pharma research and development company.
2/24/2011	Sanofi-Aventis (ENXTPA:SAN) / BMP Sunstone Corporation	\$542.3	\$166.2	\$16.2	3.3x	33.5x	Manufactures, markets, and distributes over-the-counter (OTC) products for women and children.
Annouced	Septodont Limited / Novalar Pharmaceuticals, Inc., OraVerse	NA	NA	NA	NA	NA	Comprises a local anesthesia reversal agent.
Annouced	TaiMed Biologics, Inc. (GTSM:4147) / Ambrilia Biopharma, Inc., Protease Inhibitor and Integrase Inhibitor Programs	\$7.9	NA	NA	NA	NA	Protease Inhibitor and Integrase Inhibitor Programs comprise rights to manufacture, develop and commercialize both protease inhibitor (PI) and integrase inhibitor programs for HIV.
1/5/2011	Troy Healthcare, LLC / DRJ Group, Inc.	NA	NA	NA	NA	NA	Manufactures all-natural Stopain topical analgesics.
1/5/2011	Water Street Healthcare Partners / OraPharma, Inc.	NA	NA	NA	NA	NA	Engages in the discovery, development, and commercialization of oral healthcare products for dental professionals and patients.
	ARMACEUTICALS) HARMACEUTICALS)				2.8x 2.6x	18.2x 15.0x	
			PRODUCTS	- BIOTECH			
2/4/2011	Accelerated Rehabilitation Centers, Ltd. / Burkam & Associates and Sports Physical Therapy &	NA	NA	NA	NA	NA	Life sciences company, engages in the development of technologies for the science of healthy aging.
Annouced	Rehab Specialists, S.C. Adventrx Pharmaceuticals, Inc. (AMEX:ANX) / Synthrx, Inc.	\$35.5	NA	NA	NA	NA	Specialty pharmaceutical company, focuses on in-licensing, developing, and commercializing proprietary product
3/1/2011	Agilent Technologies Inc. (NYSE:A) /	NA	NA	NA	NA	NA	candidates for the treatment of cancer. Engages in the drug discovery research.
1/28/2011	BIOCIUS Life Sciences, Inc.  Alexion Pharmaceuticals, Inc. (NasdaqGS:ALXN) / Taligen Therapeutics, Inc.	\$478.0	NA	NA	NA	NA	A development stage biotechnology company that focuses on the treatment of inflammatory diseases.
3/4/2011	Amgen Inc. (NasdaqGS:AMGN) /	\$1,000.0	NA	NA	NA	NA	Development of biologics for the treatment of cancer and
1/6/2011	BioVex, Inc.  Argosy Partners Ltd. / Insception Biosciences Inc.	NA	NA	NA	NA	NA	prevention of infectious diseases.  Research and development of stem cell-based treatments.
Annouced	Astellas Pharma, Inc. (TSE:4503) /	\$76.0	NA	NA	NA	NA	•
3/24/2011	Perseid Therapeutics LLC Boehringer Ingelheim GmbH /	NA	NA	NA	NA	NA	pharmaceutical programs.  Manufactures monoclonal antibody therapies including  Papitimum an anti-capper medicine
Annouced	Amgen Fremont Inc.  Cephalon Inc. (NasdaqGS:CEPH) /  Gemin X Pharmaceuticals, Inc.	\$525.0	NA	NA	NA	NA	Panitumumab, an anti-cancer medicine.  Discovery, development, and manufacture of cancer therapeutics and drugs.
	Ochilit A i namiaceulicals, ilic.						ιι ισταρσαιίου απα αταχύ.

Date	Acquirer/ Target	Price	Target Revenue	Target EBITDA <sup>2</sup>	Price/ Revenue	Price/ EBITDA <sup>2</sup>	Target Description
Annouced	Daiichi Sankyo Company, Limited (TSE:4568) / Plexxikon, Inc.	\$935.0	NA	NA	NA	NA	Engages in the discovery and development of small molecule pharmaceuticals to treat human disease.
Annouced	Forest Laboratories Inc. (NYSE:FRX) / Clinical Data, Inc. (NasdaqGM:CLDA)	\$933.5	\$17.1	NM	NM	NM	Development and commercialization of therapeutic products.
4/1/2011	Fujifilm Corporation / Fujifilm Diosynth Biotechnologies	NA	NA	NA	NA	NA	Manufactures recombinant proteins and peptides for therapeutic and vaccine applications and offers biologics contract development and manufacturing services to biotechnology and pharmaceutical companies.
Annouced	Gilead Sciences Limited / Calistoga Pharmaceuticals, Inc.	\$600.0	NA	NA	NA	NA	Develops medicines to target the phosphoinositide-3 kinase pathways for the treatment of cancer, allergy, autoimmune, and inflammatory diseases.
2/1/2011	ILJIN Life Science Co., Ltd. / Isotechnika Pharma Inc. (TSX:ISA)	\$33.0	\$6.1	NM	5.4x	NM	Discovery, development, and commercialization of immunosuppressive therapeutics for the treatment of autoimmune diseases and for use in the prevention of organ rejection in transplantation.
1/11/2011	Illumina Inc. (NasdaqGS:ILMN) / EPICENTRE Technologies Corporation	NA	NA	NA	NA	NA	Manufactures and sells molecular biology products for life science research, clinical research, molecular diagnostics, and biopharmaceutical manufacturing.
2/1/2011	Intrexon Corporation /	NA	NA	NA	NA	NA	Develops mushroom-based expression platform for the
1/5/2011	Agarigen, Inc. MiMedx Group, Inc. (OTCBB:MDXG) /	\$7.1	\$1.6	\$0.2	4.6x	NM	production of proteins.  Develops and manufactures bioimplants manufactured from
2/22/2011	Surgical Biologics, Inc.  Monsanto Co. (NYSE:MON) /  Divergence, Inc.	NA	NA	NA	NA	NA	human amniotic membranes for various surgical uses.  Engages in the discovery and development of genes and molecules for the control of nematodes or roundworms that cause disease in humans, other animals, and plants.
Annouced	Neogen Corp. (NasdaqGS:NEOG) / MetaMorphix Inc.	\$4.0	NA	NA	NA	NA	Develops tools, technologies, and products for livestock and companion animal health and productivity.
2/7/2011	Novozymes A/S (CPSE:NZYM B) / EMD Crop BioScience, Inc.	\$275.0	\$46.0	NA	6.0x	NA	Research, development, and commercializing of crop- enhancing products for the growers, air seeders, and planters to improve plant health in corn, forage, peanut, pulse, and
2/1/2011	Olympus Corporation (TSE:7733) / Stryker Biotech, OP-1 Product Family	\$60.0	NA	NA	NA	NA	soybean crops.  OP-1 Product Family of Stryker Biotech includes OP-1 Implant, OP-1 Putty, Opgenra and Osigraft and a manufacturing facility for use in orthopedic bone applications. OP-1 is a bone morphogenetic protein (BMP) with osteoinductivity and osteoconductivity.
1/28/2011	OncoCyte Corporation /	\$2.4	NA	NA	NA	NA	Develops stem cell technology and addresses the
1/31/2011	Cell Targeting Inc. Opko Health, Inc. (AMEX:OPK) / CURNA, Inc.	\$10.0	NA	NA	NA	NA	fundamental problems of cellular therapy.  Develops non-coding RNA technology based therapies for the treatment of cancer, cardiovascular, diabetes, and metabolic diseases.
3/21/2011	OrthoCyte Corporation / Glycosan BioSystems, Inc.	\$2.8	NA	NA	NA	NA	Produces pharmaceutical-grade hydrogels for 3D cell culture, stem cell culture, tissue engineering scaffold, and cell therapy applications.
Annouced	P1 Energy Corporation / Bradmer Pharmaceuticals Inc. (TSXV:BMR.H)	NA	NA	NM	NA	NA	Development and commercialization of drugs to treat cancer.
2/28/2011	PDL BioPharma, Inc. (NasdaqGS:PDLI) / Biotransplant Inc. (OTCPK:BTRN.Q)	\$0.4	NA	NA	NA	NA	Discovery, development, and commercialization of therapeutics, therapeutic devices, and therapeutic regimens designed to suppress undesired immune responses, and enhance the body's ability to accept donor cells, tissues, and organs.
1/5/2011	Ramius, LLC; Ramius Advisors, LLC; Ramius Value and Opportunity Master Fund Ltd / Cypress Bioscience, Inc.	\$155.2	\$31.1	NM	5.0x	NM	Provides therapeutics and personalized medicine services.
2/25/2011	Royal DSM N.V. (ENXTAM:DSM) / Martek Biosciences Corp.	\$1,024.1	\$450.0	\$123.2	2.3x	8.3x	Engages in the development and commercialization of nutritional products from microbial sources, including algae, fungi, and other microbes worldwide.
Annouced	RXi Pharmaceuticals Corp. (NasdaqCM:RXII) / Apthera Inc.	\$7.2	NA	NA	NA	NA	Develops and produces peptide-based cancer immunotherapy solutions.
3/17/2011	Senetek plc (OTCBB:SNKT.Y) / Senetek plc, Prior to Reverse Merger with Iron Eagle Acquisitions, Inc.	NA	\$1.8	NM	NA	NM	Engages in the development of technologies for the science of healthy aging.
Annouced	Tesaro, Inc. / Amgen Inc., Anaplastic Lymphoma Kinase Program	NA	NA	NA	NA	NA	Comprises a biotech medication program for treatment of cancer.
Annouced	Valeant Pharmaceuticals International, Inc. (TSX:VRX) / Cephalon Inc. (NasdaqGS:CEPH)	\$5,445.6	\$2,811.1	\$1,053.8	1.9x	5.2x	
2/22/2011	Viropro Inc. (OTCPK:VPRO) / Viropro Inc., Prior to Reverse Merger with Alpha Biologics Sdn Bhd	NA	NA	NA	NA	NA	A development stage company, operates in the pharmaceutical sector specializing in the sale of technological transfers for biopharmaceutical generic drugs
Annouced	Vivakor, Inc. (OTCPK:VIVK) / Resolution Biomedical, Inc.	NA	NA	NA	NA	NA	in emerging markets.  Consumable diagnostic healthcare products.
MEAN (BIOT MEDIAN (BIO					4.2x 4.8x	6.7x 6.7x	
			ODUCTS -	DISTRIBUTIO	DN		
3/24/2011	Acon Investments, L.L.C. /	NA	NA	NA NA	NA NA	NA	Store-within-a-store retailer of optical products and services.
1/3/2011	Refac Optical Group AlevaStores.com/	NA	NA	NA	NA	NA	Online sale of medical supports.
1/14/2011	DocOrtho.com  Audax Group /  ATG Rehab Inc.	NA	NA	NA	NA	NA	Medical rehabilitation equipment for children, adults, and elders with mobility, seating, and positioning needs.

Date	Acquirer/Target	Price	Target Revenue	Target EBITDA <sup>2</sup>	Price/ Revenue	Price/ EBITDA <sup>2</sup>	Target Description
2/16/2011	Core Health Care Network, Inc. / MED-TECH Corporation	NA	NA	NA	NA	NA	Durable medical equipment dealer.
2/1/2011	Frazier Healthcare Ventures / Laboratory Supply Company	NA	NA	NA	NA	NA	Distributes clinical products for the alternate care market.
Annouced	Guardian Pharmacy, LLC / Southern Pharmacy Services, Inc.	NA	NA	NA	NA	NA	Long term care pharmacies.
1/3/2011	Medline Industries, Inc. / O'Mara Scientific Inc.	NA	NA	NA	NA	NA	Supplies personal protective equipment to life science, biotech, pharmaceutical, and healthcare companies.
2/4/2011	MIT Holding, Inc. (OTCPK:MITD) / National Direct Home Pharmacy, Inc and Palmetto Long Term Pharmacy, LLC	\$15.3	NA	NA	NA	NA	Combined operations engages in the distribution of prescription medications and healthcare supplies.
1/26/2011	Prospect Partners, LLC / SurePoint Medical, LLC	NA	NA	NA	NA	NA	Engages in the home delivery of blood glucose meters and diabetic supplies to monitor blood glucose levels.
3/10/2011	SK3 Group Inc. (OTCPK:SKTO) / W&M Medical Management, Inc.	NA	NA	NA	NA	NA	
3/31/2011	Universal Hospital Services Inc. / Emergent Group, Inc. (AMEX:LZR)	\$57.1	\$29.9	\$8.2	1.9x	6.9x	Surgical equipment on a fee for service basis to hospitals, surgical care centers, and other health care providers.
Annouced	Walgreen Co. (NYSE:WAG) / Drugstore.com Inc. (NasdaqGS:DSCM)	\$402.4	\$456.5	\$7.8	0.9x	NM	Online provider of health, beauty, vision, and pharmacy products.
MEAN (DIS	TRIBUTION)				1.4x	6.9x	
MEDIAN (DI	ISTRIBUTION)				1.4x	6.9x	
MEAN (PRO	DDUCTS)				2.5x	12.6x	
<b>MEDIAN (PI</b>	RODUCTS)				2.0x	9.2x	

Source: Financial Information from SEC filings and other publicly-available sources
 EBITDA: Earnings Before Interest, Taxes, Depreciation and Amortization
 NA: Not Available
 NM: Not Meaningful

## ANALYSIS OF SELECTED PUBLICLY-TRADED HEALTHCARE COMPANIES<sup>1</sup> FIRST QUARTER (JANUARY 1— MARCH 31, 2011)

		Stock Price	Stock Price					LTM <sup>4</sup> Diluted EPS			P/ Diluted
Company Name (Ticker Symbol)	Stock Price	52 Wk High	52 Wk Low M	Market Cap <sup>2</sup>	TEV <sup>3</sup>	LTM⁴ Revenue	LTM⁴ EBITDA⁵	Before Extra	TEV <sup>3</sup> / Revenue	TEV <sup>3</sup> / EBITDA <sup>5</sup>	EPS Before Extra
			SERVIC	ES - INSUR	ANCE						
Aetna Inc. (NYSE:AET)	37.43	39.23	25.00	14,391.84	17,117.54	34,246.00	3,234.30	4.18	0.5x	5.3x	9.0x
AMERIGROUP Corp. (NYSE:AGP)	64.25	64.35	30.48	3,182.05	2,663.85	5,802.30	462.57	5.40	0.5x	5.8x	11.9x
Amerisafe, Inc. (NasdaqGS:AMSF)	22.11	23.72	15.50	402.31	377.48	248.16	45.00	1.75	1.5x	8.4x	12.6x
Centene Corp. (NYSE:CNC)	32.98	32.99	20.00	1,641.23	1,541.07	4,607.86	221.50	1.85	0.3x	7.0x	17.8x
CIGNA Corp. (NYSE:CI)	44.28	44.29	29.12	12,012.77	13,277.77	21,235.00	2,264.00	4.89	0.6x	5.9x	9.1x
CNO Financial Group, Inc. (NYSE:CNO)	7.51	7.60	4.30	1,885.64	3,903.24	4,083.90	878.80	0.99	1.0x	4.4x	7.6x
Coventry Health Care Inc. (NYSE:CVH)	31.86	32.71	16.61	4,771.83	4,517.24	11,603.92	1,098.77	2.97	0.4x	4.1x	10.7x
FPIC Insurance Group Inc. (NasdaqGS:FPIC)	37.90	39.24	24.96	324.95	315.53	197.71	78.03	3.03	1.6x	4.0x	12.5x
Health Net Inc. (NYSE:HNT)	32.70	32.85	12.90	3,033.57	3,082.12	13,625.45	328.61	2.06	0.2x	9.4x	15.9x
HealthSpring Inc. (NYSE:HS)	37.37	39.19	14.66	2,487.16	2,942.21	3,135.71	373.17	3.39	0.9x	7.9x	11.0x
Humana Inc. (NYSE:HUM)	69.94	70.00	43.05	11,793.35	12,254.14	33,868.21	2,117.53	6.47	0.4x	5.8x	10.8x
Independence Holding Co. (NYSE:IHC)	8.08	10.00	5.72	127.93	191.80	407.54	14.98	1.44	0.5x	12.8x	5.6x
Metropolitan Health Networks Inc. (AMEX:MDF)	4.73	5.31	3.00	192.75	144.18	368.19	42.28	0.62	0.4x	3.4x	7.6x
Molina Healthcare Inc. (NYSE:MOH)	40.00	40.29	24.65	1,221.48	929.61	4,238.94	173.07	2.12	0.2x	5.4x	18.8x
ProAssurance Corporation (NYSE:PRA)	63.37	64.66	51.44	1,932.85	1,936.80	692.07	364.64	7.20	2.8x	5.3x	8.8x
SeaBright Holdings, Inc. (NYSE:SBX)	10.25	11.52	6.53	226.18	222.22	298.52	2.62	(0.08)	0.7x	NM	NM
Triple-S Management Corporation (NYSE:GTS)	20.58	21.36	13.04	591.30	727.88	1,998.65	112.36	2.28	0.4x	6.5x	9.0x
Unitedhealth Group, Inc. (NYSE:UNH)	45.20	45.75	27.13	49,435.01	51,558.01	96,394.00	8,978.00	4.29	0.5x	5.7x	10.5x
Universal American Corp (NYSE:UAM)	22.91	22.94	13.10	1,732.89	2,024.33	5,687.23	315.23	2.38	0.4x	6.4x	9.6x
WellCare Health Plans, Inc. (NYSE:WCG)	41.95	41.99	22.25	1,783.29	431.85	5,440.23	184.23	(1.26)	0.1x	2.3x	NM
WellPoint Inc. (NYSE:WLP)	69.79	70.00	46.52	25,870.73	33,937.13	58,801.80	5,394.60	6.94	0.6x	6.3x	10.1x
MEAN (INSURANCE) MEDIAN (INSURANCE)									0.7x 0.5x	6.1x 5.8x	11.0x 10.5x
			SERVICE	S - TECHN	OI OGY						
Accelrys Inc. (NasdaqGS:ACCL)	8.30	8.95	5.33	462.19	319.23	91.71	(3.85)	(0.18)	3.5x	NM	NM
Accretive Health, Inc. (NYSE:AH)	16.25	16.25	8.30	1,479.77	1,355.16	573.80	29.23	0.14	2.4x	NM	NM
Allscripts Healthcare Solutions, Inc. (NasdaqNM:MDRX)	19.27	22.55	15.65	3,605.48	4,016.74	704.50	125.33	0.42	NM	NM	NM
Cerner Corp. (NasdaqNM:CERN)	94.74	97.76	72.05	7,849.49	7,403.38	1,816.34	474.19	2.67	4.1x	15.6x	NM
Computer Programs & Systems Inc. (NasdaqNM:CPSI)	46.84	49.49	33.92	513.51	498.42	153.25	31.11	1.71	3.3x	16.0x	NM
Craneware plc (AIM:CRW)	9.37	9.60	5.15	243.25	212.54	28.40	7.24	0.21	NM	NM	NM
iSOFT Group Limited (ASXISF)	0.07	0.80	0.07	79.99	278.15	364.58	22.49	(0.32)	0.8x	12.4x	NM
MedAssets, Inc. (NasdaqNM:MDAS)	20.19	25.08	16.54	1,172.13	1,357.03	380.08	108.47	0.46	3.6x	12.5x	NM
Medidata Solutions, Inc. (NasdaqGM:MDSO)	23.88	24.65	13.36	568.61	480.67	156.61	26.31	0.47	3.1x	18.3x	NM
Merge Healthcare Incorporated. (NasdaqGS:MRGE)	3.73	4.25	1.92	310.65	507.89	113.43	19.54	(0.53)	4.5x	NM	NM
Omnicell Inc. (NasdaqNM:OMCL)	14.45	15.38	10.93	476.42	297.79	222.41	17.23	0.15	1.3x	17.3x	NM
Quality Systems Inc. (NasdaqGS:QSII)	69.82	71.81	51.30	2,021.78	1,914.93	334.77	91.67	1.93	NM	NM	NM
Raysearch Laboratories AB (OM:RAY B)	5.65	6.98	4.26	192.17	180.68	17.59	7.55	0.15	NM	NM	NM

Company Name (Ticker Symbol)	Stock Price	Stock Price 52 Wk High	Stock Price 52 Wk Low	Market Cap <sup>2</sup>	TEV <sup>3</sup>	LTM <sup>4</sup> Revenue	LTM⁴ EBITDA <sup>5</sup>	LTM <sup>4</sup> Diluted EPS Before Extra	TEV <sup>3</sup> / Revenue	TEV³/ EBITDA⁵	P/ Diluted EPS Before Extra
Sage Group plc (LSE:SGE)	4.27	4.55	3.43	5,626.42	5,911.06	2,253.99	573.94	0.27	2.6x	10.3x	
Vital Images Inc. (NasdaqNM:VTAL)	13.98	16.92	12.20	196.03	70.60	59.37	0.39	(0.19)	1.2x	NM	NM
MEAN (TECHNOLOGY) MEDIAN (TECHNOLOGY)									2.7x 3.1x	14.6x 15.6x	
			SERVICE	S - OUTSOL	JRCING						
Advisory Board Co. (NasdaqGS:ABCO)	51.50	52.81	31.65	816.22	778.94	276.40	40.65	1.14	2.8x	19.2x	NM
Air Methods Corp. (NasdaqNM:AIRM)	67.25	67.47	27.00	847.48	883.91	562.00	100.41	3.50	1.6x	8.8x	19.2x
Albany Molecular Research Inc. (NasdaqGS:AMRI)	4.26	8.86	4.02	129.21	100.94	198.07	5.53	(2.05)	0.5x	18.3x	NM
America Service Group Inc. (NasdaqNM:ASGR)	25.64	26.10	12.84	238.35	198.77	630.30	22.52	1.09	0.3x	8.8x	23.5x
American Dental Partners, Inc. (NasdaqNM:ADPI)	13.12	14.23	10.05	202.24	299.50	285.64	50.25	0.65	1.0x	6.0x	20.2x
American Medical Alert Corp. (NasdaqSC:AMAC)	5.77	7.50	4.91	55.21	53.93	40.77	8.94	0.24	1.3x	6.0x	24.0x
AMN Healthcare Services Inc. (NYSE:AHS)	8.66	10.00	4.14	339.35	587.02	689.22	32.81	(1.49)	0.9x	17.9x	NM
Athenahealth, Inc. (NasdaqGM:ATHN)	45.13	50.56	21.51	1,563.35	1,456.88	245.54	33.99	0.36	NM	NM	NM
BioScrip Inc. (NasdaqNM:BIOS)	4.67	9.84	4.00	252.83	559.30	1,638.62	40.03	(1.37)	0.3x	14.0x	NM
CardioNet, Inc. (NasdaqNM:BEAT)	4.79	10.16	4.00	115.67	70.18	119.92	(4.10)	(0.82)	0.6x	NM	NM
Catalyst Health Solutions, Inc. (NasdaqGS:CHSI)	55.93	56.22	31.40	2,464.22	2,454.50	3,764.09	151.71	1.82	0.7x	16.2x	NM
Cegedim SA (ENXTPA:CGM)	68.35	89.91	54.43	954.48	1,597.21	1,242.61	369.93	(1.61)	1.3x	4.3x	NM
China Public Healthcare Holding Ltd (SEHK:8116)	0.01	0.03	0.01	97.11	101.12	49.97	24.40	0.00	2.0x	4.1x	7.9x
CorVel Corp. (NasdaqNM:CRVL)	53.18	53.34	32.04	618.27	602.50	367.79	58.92	2.36	1.6x	10.2x	22.5x
Covance Inc. (NYSE:CVD)	54.72	63.53	37.44	3,305.64	3,060.91	2,038.47	297.50	1.06	1.5x	10.3x	NM
Cross Country Healthcare Inc. (NasdaqNM:CCRN)	7.83	11.03	6.52	243.53	284.22	468.56	23.03	(0.09)	0.6x	12.3x	NM
eHealth, Inc. (NasdaqGS:EHTH)	13.29	16.02	9.33	283.73	155.65	160.40	36.51	0.73	1.0x	4.3x	18.2x
Emdeon Inc. (NYSE:EM)	16.11	16.90	9.95	1,467.04	2,588.60	1,002.15	243.43	0.21	2.6x	10.6x	NM
Emergency Medical Services Corp. (NYSE:EMS)	63.59	70.94	42.27	2,814.43	2,948.34	2,859.32	313.76	2.95	1.0x	9.4x	21.6x
EPS Co. Ltd. (TSE:4282)	2,349.60	2,869.73	1,746.21	420.17	373.30	365.33	55.34	119.97	1.0x	6.7x	19.6x
eResearchTechnology Inc. (NasdaqNM:ERES)	6.77	8.95	5.36	331.53	321.49	140.99	36.67	0.20	2.3x	8.8x	NM
ExamWorks Group, Inc. (NYSE:EXAM)	22.23	24.71	15.10	748.77	725.01	163.51	24.30	(0.33)	4.4x	NM	NM
Express Scripts Inc. (NasdaqNM:ESRX)	55.61	58.77	37.75	29,424.37	31,394.47	44,929.30	2,516.90	2.35	0.7x	12.5x	23.6x
Healthcare Locums Pic (AIM:HLO)	1.81	4.10	1.40	204.65	228.56	243.86	38.80	0.16	0.9x	5.9x	11.0x
Healthcare Services Group Inc. (NasdaqNM:HCSG)	17.57	18.06	12.27	1,163.38	1,080.25	798.55	55.58	0.52	1.4x	19.4x	NM
Healthways Inc. (NasdaqNM:HWAY)	15.37	17.64	9.50	523.09	776.44	704.30	144.11	1.21	1.1x	5.4x	12.7x
HMS Holdings Corp. (NasdaqNM:HMSY)	81.85	83.98	49.30	2,281.65	2,186.81	302.87	82.65	1.41	NM	NM	NM
ICON plc (NasdaqGS:ICLR)	21.59	30.31	18.93	1,302.26	1,046.71	910.23	115.41	1.21	1.1x	9.1x	17.9x
IPC The Hospitalist Company, Inc. (NasdaqGS:IPCM)	45.41	46.50	21.17	741.23	722.29	363.40	42.01	1.46	2.0x	17.2x	NM
Kendle International Inc. (NasdaqNM:KNDL)	10.71	19.67	7.68	160.21	272.11	448.26	26.40	(0.31)	0.6x	10.3x	NM
Magellan Health Services Inc. (NasdaqNM:MGLN)	49.08	51.53	34.59	1,622.46	1,211.22	2,969.24	278.04	4.03	0.4x	4.4x	12.2x
MedcoHealth Solutions Inc. (NYSE:MHS)	56.16	65.39	43.45	22,765.58	26,882.68	65,968.30	2,974.20	3.16	0.4x	9.0x	17.8x
Medical Staffing Network Holdings Inc. (OTCPK:MSNW.Q)	0.00	0.16	0.00	0.11	108.87	314.27	14.82	(1.77)	0.3x	7.3x	
Mednax, Inc. (NYSE:MD)	66.61	70.17	44.83	3,198.95	3,301.99	1,401.56	334.86	4.26	2.4x	9.9x	
MedQuist Inc. (OTCPK:MEDQ)	10.28	12.39	7.00	386.08	630.57	375.24	75.79	0.83	1.7x	8.3x	12.4x

Company Name (Ticker Symbol)	Stock Price	Stock Price 52 Wk High	Stock Price 52 Wk Low	Market Cap <sup>2</sup>	TEV <sup>3</sup>	LTM⁴ Revenue	LTM⁴ EBITDA <sup>5</sup>	LTM <sup>4</sup> Diluted EPS Before Extra	TEV <sup>3</sup> / Revenue	TEV³/ EBITDA <sup>5</sup>	P/ Diluted EPS Before Extra
National Research Corp. (NasdaqNM:NRCI)	33.94	35.33	21.45	227.84	240.92	63.40	19.02		3.8x	12.7x	NM
Nordion Inc. (TSX:NDN)	11.78	12.35	8.39	765.82	701.68	264.86	42.10	(0.48)	2.6x	16.7x	NM
Omnicare Inc. (NYSE:OCR)	29.99	30.89	19.14	3,505.32	5,196.13	6,146.21	641.95	(0.74)	0.8x	8.1x	NM
On Assignment Inc. (NasdaqGS:ASGN)	9.46	10.87	4.17	347.68	396.02	438.07	26.62	(0.27)	0.9x	14.9x	NM
Parexel International Corp. (NasdaqNM:PRXL)	24.90	25.64	16.80	1,459.19	1,659.11	1,396.66	178.32	1.02	1.2x	9.3x	24.4x
PDI Inc. (NasdaqNM:PDII)	8.11	11.78	6.56	118.63	55.70	144.65	1.02	(0.32)	0.4x	NM	NM
Pharmaceutical Product Development Inc. (NasdaqNM:PPDI)	27.70	30.36	22.71	3,191.07	2,641.93	1,470.57	253.61	1.06	1.8x	10.4x	NM
Rural/Metro Corp. (NasdaqSC:RURL)	17.04	17.20	5.93	432.48	670.96	548.44	70.90	0.28	1.2x	9.5x	NM
Stericycle, Inc. (NasdaqGS:SRCL)	88.67	89.71	53.83	7,572.06	8,611.59	1,439.39	444.51	2.39	NM	19.4x	NM
SXC Health Solutions, Corp. (NasdaqNM:SXCI)	54.44	55.10	32.43	3,455.68	3,126.86	1,948.39	117.22	1.03	1.6x	NM	NM
Synergy Health plc (LSE:SYR)	13.16	15.27	8.80	725.05	914.55	446.95	115.76	0.71	2.0x	7.9x	18.6x
Team Health Holdings, Inc. (NYSE:TMH)	17.48	20.29	11.55	1,128.13	1,501.55	2,671.37	167.27	0.21	0.6x	9.0x	NM
Transcend Services, Inc. (NasdaqGS:TRCR)	23.99	24.39	12.00	254.00	227.41	94.31	17.75	0.79	2.4x	12.8x	NM
MEAN (OUTSOURCING) MEDIAN (OUTSOURCING)									1.4x 1.1x	10.6x 9.4x	18.0x 18.6x
3i Infotech, Ltd. (BSE:532628)	0.98	<b>SERVI</b> 1.85	0.86	A-BASED C	659.06	576.50	109.41	0.29	1.1x	6.0x	3.4x
Firstsource Solutions Limited (BSE:532809)	0.40	0.82	0.35	173.70	460.22	441.99	58.76		1.1x	7.8x	6.3x
HCL Technologies Ltd. (BSE:532281)	10.69	11.61	7.58	7,330.32	7,440.16	3,263.87	409.64		2.3x	18.2x	22.4x
Hexaware Technologies Ltd. (BSE:532129)	1.48	1.50	0.73	430.68	321.86	236.42	21.07		1.4x	15.3x	18.2x
Infosys Technologies Ltd. (BSE:500209)	72.61	78.38	56.31	41,483.85	37,916.45	6,041.00	1,968.00		NM	19.3x	NM
KPIT Cummins Infosystems Ltd. (BSE:532400)	3.77	4.33	1.97	300.01	306.56	204.44	27.07		1.5x	11.3x	15.4x
Mphasis Limited (BSE:526299)	9.32	15.97	7.96	1,957.78	1,907.27	1,106.06	263.32	1.08	1.7x	7.2x	8.6x
NIIT Technologies Ltd. (BSE:532541)	4.14	5.27	3.68	245.02	208.15	212.54	44.20	0.55	1.0x	4.7x	7.6x
Patni Computer Systems Ltd. (BSE:532517)	10.71	14.00	9.26	1,428.34	1,065.94	701.70	140.05	0.99	1.5x	7.6x	10.8x
Satyam Computer Services Ltd. (BSE:500376)	1.48	2.55	1.22	1,735.48	1,181.05	1,220.44	101.74	(0.03)	1.0x	11.6x	NM
Tata Consultancy Services Limited (BSE:532540)	26.53	27.39	15.52	51,921.79	50,615.86	8,373.42	2,499.07	1.04	NM	NM	NM
Tech Mahindra Limited (BSE:532755)	15.16	19.99	12.10	1,909.12	2,192.57	1,134.85	239.37	1.60	1.9x	9.2x	9.5x
Wipro Ltd. (BSE:507685)	10.73	11.21	7.36	26,176.41	25,082.70	6,649.79	1,431.86	0.47	3.8x	17.5x	22.8x
MEAN (INDIA-BASED OUTSOURCING) MEDIAN (INDIA-BASED OUTSOURCING)									1.7x 1.5x	11.3x 10.2x	12.5x 10.1x
			SEDWAR	C INCAR	IATION						
Healthstream Inc. (NasdaqNM:HSTM)	8.04	8.69	3.37	S - INFORM 175.31	153.87	63.20	11.78	0.59	2.4x	13.1x	13.6x
National Research Corp. (NasdaqGM:NRCI)	34.25	35.33	19.00	228.34	241.75	61.36	19.17	1.36	3.9x	12.6x	NM
WebMD Health Corp. (NasdaqNM:WBMD)	51.06	52.81	37.64	3,058.49	2,785.93	504.12	105.71	1.27	NM	NM	NM
MEAN (INFORMATION)									3.2x	12.8x	13.6x
MEDIAN (INFORMATION)									3.2x	12.8x	13.6x
MEAN (SERVICES) MEDIAN (SERVICES)									1.5x 1.1x	10.0x 9.1x	14.1x 12.6x

	Stock	Stock Price 52 Wk	Stock Price 52 Wk			LTM⁴	LTM⁴	LTM <sup>4</sup> Diluted EPS Before	TEV <sup>3</sup> /	TEV³/	P/ Diluted EPS Before
Company Name (Ticker Symbol)	Price	High		Market Cap <sup>2</sup>	TEV <sup>3</sup>	Revenue	EBITDA <sup>5</sup>	Extra	Revenue	EBITDA <sup>5</sup>	Extra
Bio-Reference Laboratories Inc. (NasdaqNM:BRLI)	22.44	24.67	PROV 15.42	/IDERS - LA 626.37	ABS 650.41	480.42	62.34	1.08	1.4x	10.4x	20.8x
Celera Corporation (NasdaqGS:CRA)	8.11	8.42	5.35	666.28	339.39	128.17	(21.06)	(0.30)	2.6x	NM	NM
Charles River Laboratories International Inc.	38.38	41.65	26.82	2,167.63	2,680.79	1,133.42	244.69	(5.25)	2.4x	11.0x	NM
(NYSE:CRL) Laboratory Corp. of America Holdings (NYSE:LH)	92.13	92.98	71.58	9,213.00	11,193.70	5,178.70	1,212.80	5.27	2.2x	9.2x	17.5x
MEDTOX Scientific Inc. (NasdaqNM:MTOX)	16.40	16.62	9.53	146.27	147.71	101.68	11.65	0.42	1.5x	12.7x	NM
Psychemedics Corp. (NasdaqCM:PMD)	11.05	11.09	6.89	57.59	51.85	20.11	4.70	0.50	2.6x	11.0x	22.1x
Quest Diagnostics Inc. (NYSE:DGX)	57.72	60.28	40.80	9,879.59	12,441.09	7,385.03	1,556.50	4.05	1.7x	8.0x	14.3x
Sonic Healthcare Ltd. (ASX:SHL)	12.40	15.09	9.86	4,815.93	6,332.57	3,080.25	550.71	0.72	2.1x	11.5x	17.3x
MEAN (LABS) MEDIAN (LABS)									2.0x 2.1x	10.5x 11.0x	
		PROV	IDERS - HO	OME HEALT	TH & HOSF	PICE					
Addus HomeCare Corp. (NasdaqGM:ADUS)	5.01	6.28	2.80	53.86	98.23	271.73	16.34	0.57	0.4x	6.0x	8.8x
Allied Healthcare International Inc. (NasdaqGS:AHCI)	2.54	3.10	1.86	110.67	81.35	270.89	18.00	0.20	0.3x	4.5x	12.7x
Almost Family Inc. (NasdaqNM:AFAM)	37.64	44.12	23.50	351.82	306.90	336.92	54.57	3.28	0.9x	5.6x	11.5x
Amedisys Inc. (NasdaqNM:AMED)	35.00	64.28	22.82	1,032.12	1,095.54	1,585.65	206.27	3.19	0.7x	5.3x	11.0x
Arcadia Resources Inc. (AMEX:KAD)	0.13	0.83	0.09	24.72	60.75	104.35	(11.06)	(0.17)	0.6x	NM	NM
Chemed Corp. (NYSE:CHE)	66.61	66.93	48.74	1,407.14	1,527.53	1,302.65	160.73	3.55	1.2x	9.5x	18.7x
Gentiva Health Services Inc. (NasdaqNM:GTIV)	28.03	30.88	18.93	854.27	1,804.24	1,447.03	200.20	1.89	1.2x	9.0x	14.8x
IPC The Hospitalist Company, Inc. (NasdaqGS:IPCM)	45.41	46.50	21.17	741.23	722.29	363.40	42.01	1.46	2.0x	17.2x	NM
LHC Group, Inc. (NasdaqNM:LHCG)	30.00	37.49	19.61	560.16	575.15	635.03	103.51	2.68	0.9x	5.6x	11.2x
Lincare Holdings Inc. (NasdaqNM:LNCR)	29.66	33.45	22.55	2,807.70	3,098.39	1,690.73	454.40	1.91	1.8x	6.8x	15.5x
National Healthcare Corp. (AMEX:NHC)	46.49	48.20	33.02	633.98	700.94	703.28	85.28	3.22	1.0x	8.2x	14.4x
Rotech Healthcare Inc. (OTCBB:ROHI)	4.55	4.55	0.57	116.64	570.12	496.43	104.43	(0.18)	1.1x	5.5x	NM
Skilled Healthcare Group, Inc. (NYSE:SKH)	14.39	15.10	1.43	543.79	1,059.25	820.24	118.87	(0.03)	1.3x	8.9x	NM
Sabra Health Care REIT, Inc. (NasdaqGS:SBRA)	17.61	52.68	16.18	441.32	516.14	1,906.86	148.57	(0.14)	0.3x	3.5x	NM
MEAN (HOME HEALTH & HOSPICE)									1.0x	7.4x	13.2x
MEDIAN (HOME HEALTH & HOSPICE)									1.0x	6.0x	
			PROVIDE	RS - NON-	ACUTE						
Alliance Healthcare Services, Inc. (NYSE:AIQ)	4.42	5.90	3.32	234.34	801.91	478.86	147.02	(0.62)	1.7x	5.5x	NM
Allied Healthcare International Inc. (NasdaqNM:AHCI)	2.54	3.10	1.86	110.67	81.35	270.89	18.00	0.20	0.3x	4.5x	12.7x
AmSurg Corp. (NasdaqNM:AMSG)	25.44	25.60	16.35	796.39	1,207.10	720.66	257.43	1.66	1.7x	4.7x	15.3x
Continucare Corp. (NYSE:CNU)	5.35	5.80	3.25	324.09	285.86	318.82	41.82	0.38	0.9x	6.8x	14.1x
Corrections Corporation of America (NYSE:CXW)	24.40	26.89	18.19	2,664.02	3,795.08	1,675.03	429.33	1.39	2.3x	8.8x	17.6x
CardioNet, Inc. (NasdaqGM:BEAT)	4.79	10.16	4.00	115.67	70.18	119.92	(4.10)	(0.82)	0.6x	NM	NM
DaVita, Inc. (NYSE:DVA)	85.51	85.89	56.58	8,208.96	12,076.35	6,447.39	1,222.41	3.94	1.9x	9.9x	21.7x
GEO Group, Inc. (NYSE: GEO)	25.64	26.77	18.23	1,662.32	2,688.23	1,269.97	213.58	1.13	2.1x	12.6x	
Hanger Orthopedic Group Inc. (NYSE:HGR)	26.03	28.00	13.01	866.00	1,322.36	817.38	122.23	0.65	1.6x	10.8x	
HEALTHSOUTH Corp. (NYSE:HLS)	24.98	25.38	16.20	2,331.66	4,263.76	1,999.30	424.30	8.29	2.1x	10.0x	
Integramed America Inc. (NasdaqGM:INMD)	10.32	11.04	7.57	120.99	85.50	243.17	15.39	0.41	0.4x	5.6x	
CA-Vision Inc. (NasdaqNM:LCAV)  SCOTT-MACON, LTD.	6.75	9.40	3.94	126.35	82.70	98.09	(6.62)	(0.96)	0.8x	NM	NM

	Stock	Stock Price 52 Wk	Stock Price 52 Wk		3	LTM <sup>4</sup>	LTM⁴	LTM <sup>4</sup> Diluted EPS Before	TEV <sup>3</sup> /	TEV <sup>3</sup> /	P/ Diluted EPS Before
Company Name (Ticker Symbol)  MEDNAX, Inc. (NYSE:MD)	<b>Price</b> 66.61	<b>High</b> 70.17	44.83	3,198.95	<b>TEV</b> <sup>3</sup> 3,301.99	1,401.56	334.86	<b>Extra</b> 4.26	Revenue 2.4x	EBITDA⁵ 9.9x	<b>Extra</b> 15.6x
NovaMed Inc. (NasdaqGS:NOVA)	13.20	16.50	7.71	102.37	212.06	151.80	42.05	0.92	1.4x	5.0x	14.3x
Providence Service Corp. (NasdaqGS:PRSC)	14.98	18.57	11.88	194.16	322.21	879.70	69.96	1.78	0.4x	4.6x	8.4x
RadNet, Inc. (NasdaqNM:RDNT)	3.50	4.20	1.80	130.44	644.95	548.54	94.41	(0.35)	1.2x	6.8x	NM
Rehabcare Group Inc. (NYSE:RHB)	36.87	37.85	15.88	918.65	1,307.22	1,329.44	164.15	2.48	1.0x	8.0x	14.9x
Select Medical Holdings Corporation (NYSE:SEM)	8.06	9.05	5.62	1,245.62	2,722.35	2,390.29	313.84	0.48	1.1x	8.7x	16.8x
US Physical Therapy Inc. (NasdaqNM:USPH)	22.34	22.69	15.30	263.37	272.61	211.23	39.02	1.32	1.3x	7.0x	16.9x
VCA Antech Inc. (NasdaqGS:WOOF)	25.17	29.28	19.12	2,170.36	2,617.13	1,381.47	257.26	1.27	1.9x	10.2x	19.8x
MEAN (NON-ACUTE) MEDIAN (NON-ACUTE)									1.3x 1.3x	7.7x 7.5x	15.3x 15.5x
		DI	OVIDERS	- LONG-TE	DM CARE						
Advocat Inc. (NasdaqSC:AVCA)	7.25	7.40	4.00	41.64	62.10	290.13	13.81	0.62	0.2x	4.5x	11.7x
Assisted Living Concepts Inc. (NYSE:ALC)	39.14	39.19	26.15	453.31	568.38	233.13	57.87	1.42	2.4x	9.8x	NM
Brookdale Senior Living Inc. (NYSE:BKD)	28.00	28.23	12.66	3,381.78	5,870.25	2,213.26	372.72	(0.41)	2.7x	15.7x	NM
Capital Senior Living Corp. (NYSE:CSU)	10.62	10.91	4.34	288.35	433.00	211.93	32.55	0.16	2.0x	13.3x	NM
Emeritus Corp. (NYSE:ESC)	25.46	26.23	14.55	1,126.68	3,043.86	1,007.07	156.79	(1.39)	3.0x	19.4x	NM
Ensign Group, Inc. (NasdaqNM:ENSG)	31.93	32.80	15.01	665.61	736.03	649.53	92.29	1.92	1.1x	8.0x	16.6x
Five Star Quality Care Inc. (NYSE:FVE)	8.13	8.62	2.72	292.84	304.97	1,240.73	42.57	0.67	0.2x	7.2x	12.1x
Sunrise Senior Living Inc. (NYSE:SRZ)	11.93	12.44	2.18	681.14	781.83	1,406.70	71.84	0.53	0.6x	10.9x	22.5x
MEAN (LONG-TERM CARE) MEDIAN (LONG-TERM CARE)									1.5x 1.6x	11.1x 10.4x	15.7x 14.3x
			PROVI	DERS - AC	UTE						
Chindex International Inc. (NasdaqGS:CHDX)	16.05	18.64	10.14	257.77	211.20	177.93	14.68	0.41	1.2x	14.4x	NM
Community Health Systems, Inc. (NYSE:CYH)	39.99	42.50	25.63	3,709.17	13,070.44	12,986.50	1,676.57	3.01	1.0x	7.8x	13.3x
Health Management Associates Inc. (NYSE:HMA)	10.90	11.07	6.13	2,744.34	5,831.73	5,276.89	759.85	0.68	1.1x	7.7x	16.0x
Integrated Healthcare Holdings Inc. (OTCBB:IHCH)	0.03	0.07	0.02	6.38	84.67	368.73	9.75	0.01	0.2x	8.7x	1.8x
Kindred Healthcare Inc. (NYSE:KND)	23.88	26.27	11.50	943.15	1,214.87	4,462.28	224.16	1.59	0.3x	5.4x	15.0x
Lifepoint Hospitals Inc. (NasdaqNM:LPNT)	40.20	40.48	29.33	2,069.77	3,461.27	3,262.40	517.20	2.91	1.1x	6.7x	13.8x
MedCath Corp. (NasdaqNM:MDTH)	13.95	14.70	7.00	283.30	208.00	443.57	25.87	(2.71)	0.5x	8.0x	NM
NovaMed Inc. (NasdaqNM:NOVA)	13.20	16.50	7.71	102.37	212.06	151.80	42.05	0.92	1.4x	5.0x	14.3x
Select Medical Holdings Corporation (NYSE:SEM)	8.06	9.05	5.62	1,245.62	2,722.35	2,390.29	313.84	0.48	1.1x	8.7x	16.8x
Tenet Healthcare Corp. (NYSE:THC)	7.45	7.55	3.92	3,620.30	7,665.30	9,205.00	1,050.00	2.01	0.8x	7.3x	3.7x
Universal Health Services Inc. (NYSE:UHS)	49.41	49.75	30.51	4,816.04	8,966.88	5,568.19	782.91	2.34	1.6x	11.5x	21.1x
MEAN (ACUTE) MEDIAN (ACUTE)									0.9x 1.1x	8.3x 7.8x	12.9x 14.3x
MEAN (PROVIDERS) MEDIAN (PROVIDERS)									1.3x 1.2x	8.6x 8.0x	14.7x 14.9x
		PI	RODUCTS	- CLINICAL	DEVICES						
Abiomed Inc. (NasdaqNM:ABMD)	14.53	15.05	8.50	550.01	490.83	95.60	(12.11)	(0.24)	NM	NM	NM
Accuray Incorporated (NasdaqNM:ARAY)	9.02	11.16	5.77	541.91	389.97	206.04	14.33	0.11	1.9x	NM	NM
Affymetrix Inc. (NasdaqNM:AFFX)	5.21	8.38	3.75	367.46	360.23	310.75	29.59	(0.15)	1.2x	12.2x	

	Stock	Stock Price 52 Wk	Stock Price 52 Wk		2	LTM⁴	LTM <sup>4</sup>	LTM <sup>4</sup> Diluted EPS Before	TEV <sup>3</sup> /	TEV <sup>3</sup> /	P/ Diluted EPS Before
Company Name (Ticker Symbol)  Align Technology Inc. (NasdaqNM:ALGN)	20.48	High 22.24	13.18	1,574.46	<b>TEV</b> <sup>3</sup> 1,271.18	Revenue 401.89	EBITDA⁵ 113.86	<b>Extra</b> 0.96	Revenue 3.2x	EBITDA <sup>5</sup>	<b>Extra</b> 21.4x
Alphatec Holdings, Inc. (NasdaqNM:ATEC)	2.70	7.62	1.85	240.36	274.97	171.61	15.76	(0.18)	1.6x	17.4x	NM
American Medical Systems Holdings Inc. (NasdaqNM:AMMD)	21.64	24.12	17.42	1,666.24	1,823.51	542.32	173.94	1.12	3.4x	10.5x	19.3x
AngioDynamics Inc. (NasdaqNM:ANGO)	15.12	17.73	13.61	377.14	274.36	219.80	33.60	0.51	1.2x	8.2x	NM
AtriCure, Inc. (NasdaqNM:ATRC)	11.38	11.79	4.71	181.56	171.84	59.01	(1.12)	(0.25)	2.9x	NM	NM
Baxter International Inc. (NYSE:BAX)	53.77	59.95	40.25	30,852.15	32,783.15	13,200.00	4,132.25	3.49	2.5x	7.9x	15.4x
Boston Scientific Corp. (NYSE:BSX)	7.19	7.96	5.04	10,986.49	16,211.49	7,771.00	1,930.00	0.36	2.1x	8.4x	20.2x
Bruker BioSciences Corp. (NasdaqNM:BRKR)	20.85	20.92	10.52	3,444.96	3,521.26	1,304.90	204.80	0.58	2.7x	17.2x	NM
Cepheid (NasdaqNM:CPHD)	28.02	28.35	13.81	1,722.53	1,649.66	224.64	16.37	(0.02)	NM	NM	NM
Conceptus, Inc. (NasdaqNM:CPTS)	14.47	20.09	12.25	450.94	454.12	140.66	17.50	2.59	3.2x	NM	5.6x
CONMED Corp. (NasdaqNM:CNMD)	26.28	28.15	16.75	743.04	926.24	713.72	101.72	1.05	1.3x	9.1x	NM
CR Bard Inc. (NYSE:BCR)	99.36	99.40	75.16	8,590.17	8,926.17	2,769.70	883.03	5.57	3.2x	10.1x	17.9x
CryoLife Inc. (NYSE:CRY)	6.10	6.79	4.80	168.99	133.50	116.65	19.45	0.14	1.1x	6.9x	NM
Cyberonics Inc. (NasdaqNM:CYBX)	31.81	35.32	17.07	901.78	823.56	187.08	51.02	1.79	4.4x	16.1x	17.7x
Cynosure, Inc. (NasdaqNM:CYNO)	13.89	14.50	8.80	174.71	88.05	81.78	0.39	(0.44)	1.1x	NM	NM
DexCom, Inc. (NasdaqNM:DXCM)	15.52	16.06	8.92	965.47	918.88	48.63	(42.85)	(0.97)	NM	NM	NM
Edwards Lifesciences Corp. (NYSE:EW)	87.00	91.82	46.58	9,992.04	9,637.74	1,511.00	356.63	1.96	NM	NM	NM
Endologix Inc. (NasdaqNM:ELGX)	6.78	7.55	3.68	380.01	341.90	71.32	(4.01)	0.11	4.8x	NM	NM
Exactech Inc. (NasdaqNM:EXAC)	17.55	22.34	14.03	229.03	267.87	190.48	31.81	0.80	1.4x	8.4x	21.9x
Fresenius SE & Co KGaA (DB:FRE)	92.89	96.15	69.12	15,089.67	33,334.02	21,417.37	4,099.23	5.07	1.6x	8.1x	18.3x
Gen-Probe Inc. (NasdaqNM:GPRO)	66.35	66.60	42.00	3,203.25	3,213.32	543.33	183.50	2.18	NM	17.5x	NM
Genomic Health Inc. (NasdaqGS:GHDX)	24.60	26.53	11.94	716.25	639.44	178.10	11.10	0.14	3.6x	NM	NM
Hologic Inc. (NasdaqNM:HOLX)	22.20	22.49	13.22	5,790.03	6,617.15	1,699.68	603.36	(0.30)	3.9x	11.0x	NM
Illumina Inc. (NasdaqNM:ILMN)	70.07	74.12	36.70	8,965.67	8,382.99	902.74	248.29	0.87	NM	NM	NM
IMRIS, Inc. (TSX:IM)	7.27	8.64	3.61	323.63	261.40	72.14	3.03	(0.04)	3.6x	NM	NM
Integra LifeSciences Holdings Corp. (NasdaqNM:IART)	47.42	51.79	33.63	1,356.40	1,631.19	732.07	151.03	2.17	2.2x	10.8x	21.9x
Intuitive Surgical Inc. (NasdaqNM:ISRG)	333.46	393.92	246.05	13,078.30	12,167.90	1,472.50	616.00	9.94	NM	19.8x	NM
Kensey Nash Corp. (NasdaqNM:KNSY)	24.91	30.50	20.55	212.36	205.28	76.15	34.31	1.85	2.7x	6.0x	13.5x
Kinetic Concepts Inc. (NYSE:KCI)	54.42	54.45	31.84	3,858.08	4,647.94	2,033.13	624.00	3.77	2.3x	7.4x	14.4x
LeMaitre Vascular, Inc. (NasdaqNM:LMAT)	6.81	7.36	4.49	105.32	82.71	55.26	7.69	0.37	1.5x	10.8x	18.4x
MAKO Surgical Corp. (NasdaqNM:MAKO)	24.12	24.47	9.28	984.22	910.71	44.30	(35.42)	(1.13)	NM	NM	NM
Masimo Corporation (NasdaqNM:MASI)	33.10	33.49	21.05	1,971.27	1,885.53	405.41	96.55	1.21	4.7x	19.5x	NM
Medtronic Inc. (NYSE:MDT)	39.35	46.00	30.80	42,079.98	49,370.98	15,834.00	5,631.00	3.00	3.1x	8.8x	13.1x
Meridian Bioscience Inc. (NasdaqNM:VIVO)	23.99	24.44	16.03	982.85	941.37	147.72	45.08	0.61	NM	NM	NM
Natus Medical Inc. (NasdaqNM:BABY)	16.80	18.09	11.68	486.76	458.27	218.66	31.80	0.41	2.1x	14.4x	NM
NuVasive, Inc. (NasdaqNM:NUVA)	25.32	46.10	22.11	1,003.36	1,066.18	478.24	68.83	1.85	2.2x	15.5x	13.7x
Nxstage Medical, Inc. (NasdaqNM:NXTM)	21.98	27.12	10.63	1,181.47	1,117.63	179.22	(12.19)	(0.66)	NM	NM	NM
Orthofix International NV (NasdaqNM:OFIX)	32.46	38.60	26.00	585.06	791.51	564.37	105.09	2.47	1.4x	7.5x	13.1x
Ossur Hf. (ICSE:OSSR)	1.69	1.97	1.51	766.70	906.32	358.54	71.05	0.08	2.5x	12.8x	22.0x
Palomar Medical Technologies Inc. (NasdaqNM:PMTI)	14.85	16.57	8.56	281.96	192.84	63.72	(7.88)	(0.47)	3.0x	NM	NM
Quidel Corp. (NasdaqNM:QDEL)  SCOTT-MACON, LTD.	11.96	15.46	10.48	396.33	469.81	113.34	(0.69)	(0.39)	4.1x	NM	NM

Company Name (Ticker Symbol)	Stock Price	Stock Price 52 Wk High	Stock Price 52 Wk Low	Market Cap <sup>2</sup>	TEV <sup>3</sup>	LTM⁴ Revenue	LTM⁴ EBITDA <sup>5</sup>	LTM <sup>4</sup> Diluted EPS Before Extra	TEV <sup>3</sup> / Revenue	TEV³/ EBITDA⁵	P/ Diluted EPS Before Extra
ResMed Inc. (NYSE:RMD)	30.00	35.90	29.24	4,599.36	4,047.52	1,158.23	332.64	1.38	3.5x	12.2x	21.7x
Sirona Dental Systems Inc. (NasdaqNM:SIRO)	50.16	52.86	29.55	2,780.82	2,886.11	791.10	204.90	1.79	3.6x	14.1x	NM
Smith & Nephew plc (LSE:SN.)	11.28	12.01	8.54	10,066.74	10,572.48	3,962.00	1,180.00	0.69	2.7x	9.0x	16.3x
SonoSite Inc. (NasdaqNM:SONO)	33.32	38.77	25.65	453.09	471.77	290.47	41.59	0.67	1.6x	11.3x	NM
Sonova Holding AG (SWX:SOON)	89.35	151.95	89.07	5,886.72	6,041.86	1,654.21	490.67	5.52	3.7x	12.3x	16.2x
The Spectranetics Corporation (NasdaqNM:SPNC)	4.71	7.99	4.12	156.49	122.83	117.92	11.68	(0.39)	1.0x	10.5x	NM
St. Jude Medical Inc. (NYSE:STJ)	51.26	52.28	34.00	16,686.26	18,673.83	5,164.77	1,586.68	2.75	3.6x	11.8x	18.6x
STAAR Surgical Co. (NasdaqNM:STAA)	5.57	6.74	3.56	196.46	191.38	54.96	0.66	(0.12)	3.5x	NM	NM
Stereotaxis Inc. (NasdaqNM:STXS)	3.87	5.25	3.00	211.58	205.23	54.05	(17.03)	(0.39)	3.8x	NM	NM
Stryker Corp. (NYSE:SYK)	60.80	65.21	42.74	23,643.78	20,285.48	7,536.10	2,277.90	3.17	2.7x	8.9x	19.2x
Symmetry Medical, Inc. (NYSE:SMA)	9.80	12.05	8.06	356.18	436.42	360.83	50.30	0.39	1.2x	8.7x	NM
Synovis Life Technologies Inc. (NasdaqNM:SYNO)	19.16	20.00	13.01	217.26	167.69	72.83	10.75	0.53	2.3x	15.6x	NM
Thermogenesis Corp. (NasdaqSC:KOOL)	2.09	3.95	1.60	34.16	23.96	24.80	(1.89)	(0.15)	1.0x	NM	NM
Thoratec Corp. (NasdaqNM:THOR)	25.93	47.93	22.33	1,520.92	1,210.95	382.97	126.44	0.99	3.2x	9.6x	NM
Utah Medical Products Inc. (NasdaqNM:UTMD)	28.90	30.46	24.11	104.62	87.21	25.12	9.58	1.65	3.5x	9.1x	17.5x
Varian Medical Systems Inc. (NYSE:VAR)	67.64	72.19	35.50	8,120.05	7,439.85	2,395.53	600.57	3.13	3.1x	12.4x	21.6x
Volcano Corporation (NasdaqNM:VOLC)	25.60	29.08	20.11	1,328.61	1,201.19	294.15	31.54	0.10	4.1x	NM	NM
Winner Medical Group Inc. (NasdaqGM:WWIN)	4.64	7.28	4.40	111.96	105.67	118.95	19.27	0.53	0.9x	5.5x	8.7x
Wright Medical Group Inc. (NasdaqNM:WMGI)	17.01	19.61	12.98	646.24	676.62	518.97	76.36	0.47	1.3x	8.9x	NM
Zimmer Holdings Inc. (NYSE:ZMH)	60.53	65.22	46.27	11,642.28	11,850.38	4,220.20	1,497.00	2.97	2.8x	7.9x	20.4x
ZOLL Medical Corp. (NasdaqNM:ZOLL)	44.81	47.87	23.07	970.58	899.54	451.94	56.08	0.94	2.0x	16.0x	NM
MEAN (CLINICAL) MEDIAN (CLINICAL)									2.6x 2.7x	11.3x 10.6x	17.2x 18.1x
		PRO	DUCTS - N	ION-CLINIC	AL DEVIC	FS					
Abaxis Inc. (NasdaqNM:ABAX)	28.84	31.45	17.54	649.42	573.88	139.80	26.31	0.61	4.1x	NM	NM
Beckman Coulter Inc. (NYSE:BEC)	83.07	83.22	43.95	5,919.49	6,721.39	3,663.40	796.60	3.25	1.8x	8.4x	NM
Caliper Life Sciences, Inc. (NasdaqNM:CALP)	6.76	7.08	3.10	352.83	317.99	123.70	4.19	0.08	2.6x	NM	NM
Careview Communications, Inc. (OTCBB:CRVW)	1.85	2.47	1.11	235.95	234.68	0.33	(12.02)	(0.15)	NM	NM	NM
Cerus Corp. (NasdaqNM:CERS)	2.91	4.01	2.11	138.52	122.90	23.11	(14.93)	(0.42)	NM	NM	NM
Cutera Inc. (NasdaqNM:CUTR)	8.57	12.04	6.92	117.14	27.14	53.27	(10.38)	(0.78)	0.5x	NM	NM
Getinge AB (OM:GETI B)	24.69	28.21	21.63	5,883.60	7,719.78	3,299.45	754.18	1.42	2.3x	10.2x	17.4x
Haemonetics Corp. (NYSE:HAE)	65.54	65.56	50.50	1,666.03	1,508.93	675.77	160.32	2.47	2.2x	9.4x	NM
Hillenbrand Inc. (NYSE:HI)	21.50	26.21	18.98	1,346.91	1,634.31	798.70	182.60	1.45	2.0x	9.0x	14.8x
IDEXX Laboratories Inc. (NasdaqNM:IDXX)	77.22	79.89	54.80	4,435.44	4,413.46	1,127.54	255.16	2.44	3.9x	17.3x	NM
Invacare Corp. (NYSE:IVC)	31.12	31.20	19.58	1,008.34	1,205.94	1,722.08	134.93	0.78	0.7x	8.9x	NM
Omnicell Inc. (NasdaqGS:OMCL)	15.24	15.95	10.93	508.56	324.85	222.41	16.00	0.15	1.5x	NM	NM
Solta Medical, Inc. (NasdaqGM:SLTM)	3.30	3.85	1.49	198.46	171.19	110.93	4.72	(0.03)	1.5x	NM	NM
Steris Corp. (NYSE:STE)	34.54	38.16	28.07	2,049.64	2,068.10	1,161.82	138.82	0.70	1.8x	14.9x	NM
SurModics Inc. (NasdaqGS:SRDX)	12.50	22.25	8.29	218.60	194.14	67.69	12.32	(1.34)	2.9x	15.8x	NM
Thermo Fisher Scientific, Inc. (NYSE:TMO)	55.55	58.16	41.74	21,698.22	22,909.32	10,788.70	2,125.40	2.52	2.1x	10.8x	22.0x

Company Name (Ticker Symbol) TSO3 Inc. (TSX:TOS)	Stock Price 1.59	Stock Price 52 Wk High	Stock Price 52 Wk Low	Market Cap <sup>2</sup> 92.00	TEV <sup>3</sup> 72.32	LTM <sup>4</sup> Revenue 0.94	LTM <sup>4</sup> EBITDA <sup>5</sup> (7.29)	LTM <sup>4</sup> Diluted EPS Before Extra (0.14)	TEV <sup>3</sup> / Revenue NM	TEV <sup>3</sup> / EBITDA <sup>5</sup> NM	P/ Diluted EPS Before Extra NM
MEAN (NON-CLINICAL) MEDIAN (NON-CLINICAL)									2.1x 2.1x	11.6x 10.2x	18.1x 17.4x
			DD ODUC:	TE DIEBO	CARLEC						
ATRION Corp. (NasdaqNM:ATRI)	174.47	187.22	127.01	TS - DISPOS 351.73	330.35	108.57	38.02	10.32	3.0x	8.7x	16.9x
Becton Dickinson & Co. (NYSE:BDX)	79.62	85.90	66.47	17,605.18	18,071.45	7,345.52	2,159.26	5.00	2.5x	8.4x	15.9x
CRH Medical Corporation (CDNX:CRM)	1.30	1.85	1.03	63.23	61.40	7.24	(1.31)	(0.04)	NM	NM	NM
ICU Medical Inc. (NasdaqNM:ICUI)	43.78	43.96	30.55	598.30	504.94	291.69	72.53	2.51	1.7x	7.0x	17.5x
Medical Action Industries Inc. (NasdaqNM:MDCI)	8.40	14.03	7.57	137.57	229.74	328.44	25.95	0.56	0.7x	8.9x	15.0x
Merit Medical Systems Inc. (NasdaqNM:MMSI)	19.62	20.10	14.23	559.09	636.89	315.95	52.16	0.50	2.0x	12.2x	NM
Nipro Corp. (TSE:8086)	19.86	22.18	16.32	1,259.79	3,321.41	2,341.64	484.03	0.88	1.4x	6.9x	22.6x
Rochester Medical Corp. (NasdaqNM:ROCM)	11.48	13.19	8.51	139.80	106.70	42.16	2.12	(0.02)	2.5x	NM	NM
Terumo Corp. (TSE:4543)	52.92	62.75	45.92	10,048.27	9,256.73	3,960.72	1,004.47	2.36	2.3x	9.2x	22.4x
Vascular Solutions Inc. (NasdaqNM:VASC)	10.91	13.22	8.92	186.66	169.30	81.54	13.05	1.15	2.1x	13.0x	9.5x
MEAN (DISPOSABLES) MEDIAN (DISPOSABLES)									2.0x 2.1x	9.3x 8.8x	17.1x 16.9x
											10.00
Bio-Rad Laboratories Inc. (NYSE:BIO)	120.14	125.01	PRODUC 80.00	3,341.40	3,284.32	1,927.12	392.91	6.59	1.7x	8.4x	18.2x
Cantel Medical Corp. (NYSE:CMN)	25.75	26.65	13.39	441.77	453.19	289.38	42.98	1.15	1.6x	10.5x	22.4x
Dentsply International, Inc. (NasdaqNM:XRAY)	36.99	38.49	27.76	5,257.94	5,574.49	2,221.01	457.61	1.82	2.5x	12.2x	20.3x
Hill-Rom Holdings, Inc. (NYSE:HRC)	37.98	44.00	26.81	2,396.58	2,372.48	1,488.50	282.30	2.21	1.6x	8.4x	17.2x
Hospira Inc. (NYSE:HSP)	55.20	60.49	48.69	9,232.53	10,375.93	3,911.90	807.60	2.15	2.7x	12.8x	NM
Immucor Inc. (NasdaqNM:BLUD)	19.78	22.39	15.01	1,385.09	1,136.76	331.47	149.14	1.23	3.4x	7.6x	16.1x
lon Beam Applications SA (ENXTBR:IBAB)	11.56	13.46	9.18	304.88	344.65	519.73	37.47	-	0.7x	9.2x	NM
IRIS International Inc. (NasdaqNM:IRIS)	9.02	11.93	7.26	160.57	135.04	107.67	7.54	0.17	1.3x	17.9x	NM
Luminex Corp. (NasdaqNM:LMNX)	18.76	19.86	14.25	775.13	661.43	141.56	20.15	0.12	4.7x	NM	NM
OraSure Technologies Inc. (NasdaqNM:OSUR)	7.86	7.87	3.18	366.48	298.53	75.01	(0.34)	(0.08)	4.0x	NM	NM
Rockwell Medical Technologies Inc. (NasdaqGM:RMTI)	8.98	9.70	4.16	158.73	134.56	59.55	(1.48)	(0.16)	2.3x	NM	NM
SurModics Inc. (NasdaqNM:SRDX)	12.50	22.25	8.29	218.60	194.14	67.69	12.32	(1.34)	2.9x	15.8x	NM
West Pharmaceutical Services Inc. (NYSE:WST)	44.77	44.90	32.74	1,498.00	1,751.70	1,104.70	179.70	1.90	1.6x	9.7x	23.6x
Young Innovations Inc. (NasdaqNM:YDNT)	31.40	33.40	22.86	251.95	257.37	104.08	27.58	1.92	2.5x	9.3x	16.4x
MEAN (COMMERCIAL) MEDIAN (COMMERCIAL)									2.4x 2.4x	11.1x 9.7x	19.2x 18.2x
			PRODUC	CTS - CONS	UMER						
Alere Inc. (NYSE:ALR)	39.14	40.55	25.36	3,341.46	6,070.24	2,155.35	458.13	(12.47)	2.8x	13.3x	NM
Essilor International (ENXTPA:EI)	74.31	74.96	61.69	15,526.11	16,037.38	5,218.32	1,171.63	2.92	3.1x	13.7x	NM
Female Health Co. (NasdaqCM:FHCO)	4.99	7.14	4.26	138.43	134.80	20.38	5.91	0.27	NM	NM	18.7x
Insulet Corporation (NasdaqNM:PODD)	20.62	21.34	12.25	941.82	897.98	96.97	(29.13)	(1.54)	NM	NM	NM
Nutraceutical International Corp. (NasdaqGS:NUTR)	14.98	16.99	11.86	156.09	182.83	180.46	34.35	1.57	1.0x	5.3x	9.5x
NutriSystem Inc. (NasdaqGS:NTRI)	14.49	24.90	13.05	388.26	377.04	509.52	64.99	1.13	0.7x	5.8x	12.8x

Company Name (Ticker Symbol)	Stock Price	Stock Price 52 Wk High	Stock Price 52 Wk Low	Market Cap <sup>2</sup>	TEV <sup>3</sup>	LTM <sup>4</sup> Revenue	LTM⁴ EBITDA <sup>5</sup>	LTM <sup>4</sup> Diluted EPS Before Extra	TEV <sup>3</sup> / Revenue	TEV <sup>3</sup> / EBITDA <sup>5</sup>	P/ Diluted EPS Before Extra
Schiff Nutrition International Inc. (NYSE:WNI)	9.11	9.48	6.56	258.72	220.74	211.03	22.51	0.42	1.0x	9.8x	
The Cooper Companies Inc. (NYSE:COO)	69.45	71.49	34.28	3,210.95	3,810.44	1,191.49	312.90	2.95	3.2x	12.2x	23.5x
USANA Health Sciences Inc. (NYSE:USNA)	34.51	45.50	29.76	546.78	519.52	517.64	78.12	2.86	1.0x	6.6x	12.1x
MEAN (CONSUMER) MEDIAN (CONSUMER)									1.8x 1.0x	9.5x 9.8x	
Abbott Laboratories (NYSE:ABT)	49.05	53.75	44.59	- PHARMA( 75,908.90	89,500.05	36,509.72	9,627.66	2.87	2.5x	9.3x	17.1x
Acorda Therapeutics, Inc. (NasdaqNM:ACOR)	23.20	40.48	20.43	907.14	674.44	191.01	(4.48)	(0.31)	3.5x	NM	NM
Allergan Inc. (NYSE:AGN)	71.02	76.00	56.26	21,714.65	21,202.55	4,919.40	1,409.50	0.00	4.3x	15.0x	. NM
Array Biopharma Inc. (NasdaqNM:ARRY)	3.06	4.25	2.63	171.70	199.26	71.36	(34.22)	(1.02)	2.8x	NM	NM
Astellas Pharma, Inc. (TSE:4503)	37.17	42.06	32.58	17,165.43	15,232.95	11,541.02	2,292.02	2.28	1.3x	6.6x	16.3x
AstraZeneca plc (LSE:AZN)	45.95	54.40	44.14	63,595.82	60,377.38	33,269.00	15,852.00	5.57	1.8x	3.8x	8.2x
AVI Biopharma, Inc. (NasdaqNM:AVII)	1.86	2.74	1.11	209.36	177.70	29.42	(16.46)	(0.29)	NM	NM	NM
Bristol-Myers Squibb Co. (NYSE:BMY)	26.43	28.00	22.24	45,054.72	43,123.72	19,484.00	6,940.00	1.79	2.2x	6.2x	14.8x
Cell Therapeutics, Inc. (NasdaqCM:CTIC)	0.37	0.70	0.21	335.09	334.35	0.32	(76.42)	(0.22)	NM	NM	NM
Cubist Pharmaceuticals Inc. (NasdaqNM:CBST)	25.24	25.48	19.65	1,500.52	1,046.51	654.93	213.25	1.54	1.6x	4.9x	16.4x
Cumberland Pharmaceuticals, Inc. (NasdaqGS:CPIX)	5.53	11.11	4.70	112.99	54.19	45.88	7.48	0.12	1.2x	7.2x	NM
Durect Corp. (NasdaqNM:DRRX)	3.60	3.69	2.00	314.24	268.80	31.59	(21.58)	(0.26)	NM	NM	NM
Dyax Corp. (NasdaqNM:DYAX)	1.61	3.80	1.44	158.92	138.60	51.40	(12.73)	(0.26)	2.7x	NM	NM
Eli Lilly & Co. (NYSE:LLY)	35.17	38.08	32.02	40,715.08	40,907.08	23,429.70	8,172.95	4.40	1.7x	5.0x	8.0x
Endo Pharmaceuticals Holdings Inc.	38.16	38.51	19.58	4,475.66	5,141.98	1,716.23	613.13	2.20	3.0x	8.4x	17.3x
(NasdaqNM:ENDP) Forest Laboratories Inc. (NYSE:FRX)	32.30	34.59	24.17	9,240.77	5,506.68	4,390.13	1,372.99	3.59	1.3x	4.0x	9.0x
Glaxosmithkline plc (LSE:GSK)	19.09	21.25	17.46	96,713.08	112,308.94	44,331.33	17,033.34	0.50	2.5x	6.6x	NM
Hospira Inc. (NYSE:HSP)	55.20	60.49	48.69	9,232.53	10,375.93	3,911.90	807.60	2.15	2.7x	12.8x	NM
InterMune Inc. (NasdaqNM:ITMN)	47.19	49.46	8.34	2,774.39	2,608.62	259.29	132.42	2.13	NM	19.7x	22.2x
ISTA Pharmaceuticals Inc. (NasdaqNM:ISTA)	10.12	10.22	2.01	340.35	334.99	156.53	11.74	(0.16)	2.1x	NM	NM
Johnson & Johnson (NYSE:JNJ)	59.25	66.20	56.86	162,361.95	151,476.95	61,587.00	19,466.00	4.78	2.5x	7.8x	12.4x
KV Pharmaceutical Co. (NYSE:KV.A)	5.99	13.55	0.61	357.70	668.42	7.30	(156.07)	(8.16)	NM	NM	NM
Lannett Co. Inc. (AMEX:LCI)	5.58	7.00	3.66	158.36	138.13	120.46	14.70	0.27	1.1x	9.4x	20.7x
Meda AB (OM:MEDA A)	9.63	12.87	7.61	2,911.85	4,931.69	1,721.90	640.78	0.71	2.9x	7.7x	13.6x
Medicis Pharmaceutical Corp. (NYSE:MRX)	32.04	32.75	21.02	1,946.32	1,411.46	699.97	251.53	1.89	2.0x	5.6x	16.9x
Merck & Co. Inc. (NYSE:MRK)	33.01	37.97	30.70	101,772.50	109,889.50	45,987.00	15,831.00	0.28	2.4x	6.9x	NM
Mylan Laboratories Inc. (NasdaqGS:MYL)	22.66	24.17	16.55	9,915.93	14,694.61	5,450.52	1,284.13	0.68	2.7x	11.4x	NM
Novartis AG (SWX:NOVN)	54.38	63.69	51.97	124,506.23	146,416.03	53,427.00	15,539.00	4.18	2.7x	9.4x	13.0x
Novo Nordisk A/S (CPSE:NOVO B)	125.72	133.71	77.98	71,764.77	69,134.91	10,933.89	3,842.40	4.43	NM	18.0x	NM
NuPathe, Inc. (NasdaqGM:PATH)	7.81	10.22	5.06	113.63	79.93	0.65	(21.14)	(4.39)	NM	NM	NM
Par Pharmaceutical Companies Inc. (NYSE:PRX)	31.08	39.57	24.51	1,124.44	877.90	1,008.87	164.37	2.60	0.9x	5.3x	12.0x
Perrigo Co. (NasdaqNM:PRGO)	79.52	79.58	53.10	7,342.64	8,100.73	2,516.95	527.33	2.94	3.2x	15.4x	NM
Pfizer Inc. (NYSE:PFE)	20.31	20.57	14.00	162,301.52	178,830.52	67,809.00	25,690.00	1.02	2.6x	7.0x	19.8x
Rigel Pharmaceuticals, Inc. (NasdaqNM:RIGL)	7.11	8.83	6.02	371.66	195.17	125.00	36.63	0.72	1.6x	5.3x	9.9x
Roche Holding AG (SWX:ROG)	143.22	194.08	135.79	125,279.83	147,917.09	52,624.42	19,368.51	10.82	2.8x	7.6x	13.2x

Company Name (Ticker Symbol) Salix Pharmaceuticals Ltd. (NasdaqNM:SLXP)	Stock Price 35.03	Stock Price 52 Wk High	Stock Price 52 Wk Low M	Market Cap <sup>2</sup> 2,037.73	TEV <sup>3</sup>	LTM <sup>4</sup> Revenue 336.97	LTM <sup>4</sup> EBITDA <sup>5</sup> 41.79	LTM <sup>4</sup> Diluted EPS Before Extra (0.47)	TEV <sup>3</sup> / Revenue	TEV <sup>3</sup> / EBITDA <sup>5</sup> NM	P/ Diluted EPS Before Extra
Sanofi-Aventis (ENXTPA:SAN)	70.16	79.20	62.41	91,558.58	94,345.22	42,956.75	16,890.38	5.61	2.2x	5.6x	12.5x
Sciele Pharma Inc. (NasdaqNM:SCRX)	30.19	31.21	16.89	1,003.30	1,226.70	407.80	104.70	1.16	3.0x	11.7x	NM
Sucampo Pharmaceuticals, Inc. (NasdaqNM:SCMP)	4.20	4.75	3.25	175.77	135.97	61.87	0.81	(0.07)	2.2x	NM	NM
Takeda Pharmaceutical Co. Ltd. (TSE:4502)	46.82	50.68	43.44	36,943.46	28,317.36	17,491.21	6,175.36	3.97	1.6x	4.6x	11.8x
Targacept, Inc. (NasdaqNM:TRGT)	26.59	30.47	17.80	771.67	560.71	85.71	15.11	0.36	NM	NM	NM
Taro Pharmaceutical Industries Ltd. (OTCPK:TARO.F)	14.25	14.90	10.70	634.20	604.75	392.67	104.25	1.38	1.5x	5.8x	10.3x
Teva Pharmaceutical Industries Ltd. (NasdaqNM:TEVA)	50.17	64.36	46.99	45,112.86	50,764.86	16,121.00	5,383.00	3.66	3.1x	9.4x	13.7x
Theravance Inc. (NasdaqNM:THRX)	24.22	28.84	11.74	2,034.47	1,897.61	24.22	(71.99)	(1.16)	NM	NM	NM
Trius Therapeutics, Inc. (NasdaqGM:TSRX)	5.70	7.49	2.93	134.86	89.52	8.03	(20.31)	(2.36)	NM	NM	NM
Valeant Pharmaceuticals International (NYSE:VRX)	49.83	51.09	14.76	15,159.27	18,430.84	1,181.24	518.64	(1.06)	NM	NM	NM
ViroPharma Inc. (NasdaqNM:VPHM)	19.90	20.28	10.29	1,555.98	1,196.55	439.01	246.90	1.47	2.7x	4.8x	13.5x
Watson Pharmaceuticals Inc. (NYSE:WPI)	56.01	57.52	39.34	7,082.63	7,805.73	3,566.90	657.90	1.48	2.2x	11.9x	NM
MEAN (PHARMACEUTICALS) MEDIAN (PHARMACEUTICALS)									2.3x 2.4x	8.5x 7.2x	14.0x 13.5x
			PRODU	ICTS - BIOT	ECH						
Albany Molecular Research Inc. (NasdaqNM:AMRI)	4.26	8.86	4.02	129.21	100.94	198.07	5.53	(2.05)	0.5x	18.3x	NM
Alnylam Pharmaceuticals Inc. (NasdaqNM:ALNY)	9.56	17.59	8.79	404.91	171.78	100.04	(36.94)	(1.04)	1.7x	NM	NM
Amgen Inc. (NasdaqNM:AMGN)	53.45	61.26	50.26	49,839.61	45,779.61	15,167.00	6,495.25	4.81	3.0x	7.0x	11.1x
Amylin Pharmaceuticals Inc. (NasdaqNM:AMLN)	11.37	24.21	9.51	1,642.16	1,868.19	647.39	(45.83)	(1.05)	2.9x	NM	NM
Angiotech Pharmaceuticals Inc. (TSXANP)	0.17	1.36	0.17	14.47	592.42	246.24	22.50	(0.78)	2.4x	NM	NM
Biogen Idec Inc. (NasdaqNM:BIIB)	73.47	73.53	45.96	17,748.81	17,797.53	4,810.91	2,030.26	4.36	3.7x	8.8x	16.9x
Celera Group (NasdaqGS:CRA)	8.11	8.42	5.35	666.28	339.39	128.17	(21.06)	(0.30)	2.6x	NM	NM
Celgene Corporation (NasdaqNM:CELG)	57.58	64.00	48.02	26,766.56	25,444.92	3,625.75	1,330.65	1.88	NM	19.1x	NM
Cephalon Inc. (NasdaqNM:CEPH)	76.08	76.25	54.15	5,763.14	5,680.47	2,811.06	1,053.82	5.27	2.0x	5.4x	14.4x
Enzo Biochem Inc. (NYSE:ENZ)	4.19	6.78	3.33	160.33	129.53	98.12	(10.76)	(0.44)	1.3x	NM	NM
Enzon Pharmaceuticals Inc. (NasdaqNM:ENZN)	10.90	12.71	9.25	621.15	326.95	56.67	(21.64)	(0.05)	NM	NM	NM
Exelixis Inc. (NasdaqNM:EXEL)	11.33	12.82	2.86	1,433.67	1,479.46	185.05	(48.11)	(0.85)	NM	NM	NM
Genomic Health Inc. (NasdaqNM:GHDX)	24.60	26.53	11.94	716.25	639.44	178.10	11.10	0.14	3.6x	NM	NM
Gilead Sciences Inc. (NasdaqNM:GILD)	42.47	46.62	31.73	33,677.48	35,321.84	7,789.66	4,132.76	3.19	4.5x	8.5x	13.3x
Human Genome Sciences Inc. (NasdaqNM:HGSI)	27.45	34.49	20.56	5,195.68	5,381.34	157.35	(169.47)	(1.24)	NM	NM	NM
Incyte Corporation (NasdaqNM:INCY)	15.85	17.48	8.50	1,955.92	1,825.19	169.88	38.16	(0.26)	NM	NM	NM
ISIS Pharmaceuticals Inc. (NasdaqNM:ISIS)	9.04	11.27	7.59	900.19	570.09	108.47	(37.67)	(0.62)	NM	NM	NM
Myriad Genetics Inc. (NasdaqNM:MYGN)	20.15	24.52	14.11	1,811.10	1,419.80	377.06	153.63	1.39	3.8x	9.2x	14.5x
Nabi Biopharmaceuticals (NasdaqNM:NABI)	5.81	5.98	4.40	247.33	139.16	NA	(0.82)	0.02	NM	NM	NM
Nanosphere, Inc. (NasdaqNM:NSPH)	3.25	6.46	2.91	92.38	52.76	2.03	(34.56)	(1.46)	NM	NM	NM
Nektar Therapeutics (NasdaqNM:NKTR)	9.47	16.06	8.33	1,077.25	993.29	159.04	0.87	(0.40)	NM	NM	NM
Neurocrine Biosciences Inc. (NasdaqNM:NBIX)	7.59	9.30	2.30	416.59	289.73	33.50	(9.49)	(0.15)	NM	NM	NM
NPS Pharmaceuticals Inc. (NasdaqNM:NPSP)	9.58	10.17	4.05	647.71	864.04	89.41	9.71	(0.54)	NM	NM	NM
Oculus Innovative Sciences, Inc. (NasdaqCM:OCLS)	2.01	2.65	1.41	53.24	51.10	9.28	(7.19)	(0.30)	NM	NM	NM

Company Name (Ticker Symbol) Orexigen Therapeutics, Inc. (NasdaqNM:OREX)	Stock Price	Stock Price 52 Wk High	Stock Price 52 Wk Low 1	Market Cap <sup>2</sup>	TEV <sup>3</sup> 46.10	LTM <sup>4</sup> Revenue	LTM <sup>4</sup> EBITDA <sup>5</sup> (50.92)	LTM <sup>4</sup> Diluted EPS Before Extra (1.10)	TEV <sup>3</sup> / Revenue	TEV <sup>3</sup> / EBITDA <sup>5</sup>	P/ Diluted EPS Before Extra
Orthovita Inc. (NasdaqNM:VITA)	2.13	4.68	1.60	163.79	175.84	94.66	2.23	(0.07)	1.9x	NM	NM
Regeneron Pharmaceuticals Inc. (NasdaqNM:REGN)	44.94	45.11	20.45	4,042.76	3,953.42	459.07	(77.79)	(1.26)	NM	NM	NM
RTI Biologics, Inc. (NasdaqNM:RTIX)	2.86	4.59	2.02	156.85	131.64	166.17	14.83	(2.36)	0.8x	8.9x	NM
Senomyx Inc. (NasdaqNM:SNMX)	6.04	7.92	3.14	238.91	183.02	28.71	(8.28)	(0.28)	NM	NM	NM
Techne Corp. (NasdaqNM:TECH)	71.59	73.96	55.63	2,657.35	2,462.49	272.65	164.41	2.98	NM	15.0x	24.0x
United Therapeutics Corp. (NasdaqNM:UTHR)	67.02	70.34	46.14	3,870.67	3,548.49	603.83	188.13	1.78	NM	18.9x	NM
Vertex Pharmaceuticals Inc. (NasdaqNM:VRTX)	47.93	52.13	31.25	9,797.52	9,303.10	143.37	(664.12)	(3.77)	NM	NM	NM
MEAN (BIOTECH) MEDIAN (BIOTECH)									2.5x 2.5x	11.9x 9.1x	15.7x 14.5x
			PRODUCT	rs - Distri	BUTION						
AmerisourceBergen Corporation (NYSE:ABC)	39.56	39.90	27.09	10,843.18	10,845.08	78,506.73	1,196.11	2.27	0.1x	9.1x	17.4x
Animal Health International, Inc. (NasdaqGS:AHII)	4.20	4.38	1.88	102.19	245.48	711.80	22.16	0.08	0.3x	11.1x	NM
Cardinal Health, Inc. (NYSE:CAH)	41.13	43.00	29.69	14,385.22	15,707.32	98,611.70	1,724.40	2.60	0.2x	9.1x	15.8x
CVS Caremark Corporation (NYSE:CVS)	34.32	37.82	26.84	46,886.78	55,546.78	96,413.00	7,634.00	2.50	0.6x	7.3x	13.7x
Drugstore.com Inc. (NasdaqGS:DSCM)	3.85	3.95	1.48	407.76	388.79	456.51	7.84	(0.09)	0.9x	NM	NM
Henry Schein Inc. (NasdaqNM:HSIC)	70.17	70.24	50.96	6,448.41	7,044.83	7,526.79	634.63	3.49	0.9x	11.1x	20.1x
McKesson Corporation (NYSE:MCK)	79.05	81.00	57.81	20,099.25	20,948.25	109,874.00	2,443.00	3.96	0.2x	8.6x	20.0x
MWI Veterinary Supply, Inc. (NasdaqGS:MWIV)	80.68	80.86	40.02	1,009.87	1,034.88	1,359.41	65.76	2.94	0.8x	15.7x	NM
Owens & Minor Inc. (NYSE:OMI)	32.48	32.80	25.68	2,070.28	2,120.16	8,277.75	233.21	1.76	0.3x	9.1x	18.5x
Patterson Companies Inc. (NasdaqNM:PDCO)	32.19	34.40	24.13	3,955.38	4,098.84	3,344.61	414.21	1.88	1.2x	9.9x	17.1x
PetMed Express Inc. (NasdaqGS:PETS)	15.86	24.63	14.12	357.18	285.86	231.03	37.67	1.00	1.2x	7.6x	15.9x
PharMerica Corporation (NYSE:PMC)	11.44	20.95	6.88	335.89	570.69	1,847.30	78.50	0.64	0.3x	7.3x	17.9x
PSS World Medical Inc. (NasdaqNM:PSSI)	27.11	27.33	18.15	1,500.49	1,661.98	1,982.01	157.13	1.23	0.8x	10.6x	22.1x
Rite Aid Corp. (NYSE:RAD)	1.06	1.58	0.86	943.66	7,229.97	25,214.91	740.22	(0.64)	0.3x	9.8x	NM
Vitacost.com, Inc. (NasdaqGM:VITC)	5.70	13.25	0.00	158.36	125.19	209.77	4.51	(0.01)	0.6x	NM	NM
Vitamin Shoppe, Inc. (NYSE:VSI)	33.83	35.50	21.44	972.11	1,021.93	751.48	82.10	1.03	1.4x	12.4x	NM
Walgreen Co. (NYSE:WAG)	40.14	47.11	26.26	37,025.74	37,175.74	69,915.00	4,860.00	2.36	0.5x	7.6x	17.0x
MEAN (DISTRIBUTION) MEDIAN (DISTRIBUTION)									0.6x 0.6x	9.7x 9.1x	17.8x 17.4x
MEAN (PRODUCTS) MEDIAN (PRODUCTS)									2.2x 2.2x	10.3x 9.2x	16.5x 16.9x

Source: Financial Information from SEC filings and other publicly-available sources
 Market Cap: Total Value of Company's Stock; Equal to the Number of Shares Outstanding Times the Price per Share
 TEV (Total Enterprise Value): Market Capitalization Plus Debt Less Cash

<sup>4)</sup> LTM: Latest Twelve Months

<sup>5)</sup> EBITDA: Earnings Before Interest, Taxes, Depreciation and Amortization

<sup>6)</sup> NA: Not Available
7) NM: Not Meaningful

Copyright 2011 © Scott-Macon, Ltd.

#### Disclaimer

In the preparation of the information contained in this document, Scott-Macon, Ltd. has endeavored to present information that is as accurate and current as possible from sources believed to be reliable. However, inadvertent errors can occur. Therefore, the information is provided "as is", without any representation or warranty of any kind, expressed or implied. Any reproduction, retransmission, republication, or other use of all or part of this document is expressly prohibited, unless prior written permission has been granted by Scott-Macon, Ltd. All other rights are reserved.

800 Third Avenue 16<sup>th</sup> Floor New York, NY 10022

CHANGE SERVICE REQUESTED

#### **ABOUT SCOTT-MACON**

Scott-Macon is an investment banking firm providing corporate advisory services to a broad range of industries, including a specific focus on the healthcare, medical and pharmaceutical services and products industries. Founded in 1973, Scott-Macon has 20 senior professionals with an average of 20 years' experience in investment banking.

#### SERVICES AND CAPABILITIES

- Corporate Sales Assisting privately-held and publicly-traded companies to arrange sale, divestiture and merger transactions as well as corporate valuations for board or management use.
- Acquisition Advisory Providing assistance in identifying acquisition prospects, contacting companies, and negotiating acquisition transactions.
- Capital Raising Arranging for the private placement of equity and debt securities.
- Strategic Planning Planning overall corporate objectives, reviewing strategic alternatives, and creating plans for maximizing value.

#### CONTACT INFORMATION

Telephone: 212-755-8200 Facsimile: 212-755-8255

Website: www.scott-macon.com

#### HEALTHCARE GROUP PROFESSIONALS

Nathan D. Cortright

Group Head ncortright@scott-macon.com

Robert B. Dimmitt

Senior Managing Director rdimmitt@scott-macon.com

Patrick T. Cavanagh

Managing Director
pcavanagh@scott-macon.com

Jeffrey M. Tepper

Managing Director
jtepper@scott-macon.com

Jared Mudge

Senior Vice President jmudge@scott-macon.com

James R. Austria

Assistant Vice President jaustria@scott-macon.com

Sagar Janveja

Senior Associate
sjanveja@scott-macon.com

Vijay R. Sampath

Senior Associate
vsampath@scott-macon.com

Spencer R. Berg

Associate

sberg@scott-macon.com